19 June 2024 - 2:20PM

AUCKLAND THOROUGHBRED SINCE RACING 1874



· A ^T R ·
PUKEKOHE
PARK

Section Field Tim	es						Overall 1:43.10 (0:15.44)	L1400 1:27.66 (0:12.05)	L1200 1:15.61 (0:12.28)	L1000 1:03.33 (0:13.03)	L800 0:50.30 (0:12.75)	L600 0:37.55 (0:12.38)	
Position	#	Horse/Jockey	Barrier	Top Speed [km/h]	Fastest Section	First 400m							Distance Travelled From Winner [m]
1	9	POLAMALU	15	61.3	0:11.95	0:29.02	1:43.10	1:26.48 [14]	1:14.08 [14]	1:01.83 [14]	0:49.19 [14]	0:37.12 [10]	
		Maria Sanson		800-600	600-400		(0:16.62)	(0:12.40)	(0:12.25)	(0:12.64)	(0:12.07)	(0:11.95)	
2	6	STORMS AHEAD	11	61.9	0:12.08	0:28.15	1:43.24	1:27.23 [8]	1:15.09 [8]	1:02.82 [8]	0:49.99 [8]	0:37.30 [8]	+18
		Wiremu Pinn		800-600	400-200		(0:16.01)	(0:12.14)	(0:12.27)	(0:12.83)	(0:12.69)	(0:12.11)	
3	4	SHAKING STEVENS	8	63.2	0:12.05	0:28.43	1:43.33	1:26.99 [13]	1:14.90 [12]	1:02.63 [12]	0:49.88 [11]	0:37.34 [11]	+22
		Sam Weatherley		800-600	400-200		(0:16.34)	(0:12.09)	(0:12.27)	(0:12.75)	(0:12.54)	(0:12.18)	
4	12	CHICFLIX	18	62.6	0:12.00	0:27.51	1:43.64	1:28.13 [3]	1:16.13 [2]	1:03.88 [1]	0:50.85 [1]	0:38.10 [1]	+5
		Jasmine Fawcett		1600-1400	1400-1200		(0:15.51)	(0:12.00)	(0:12.25)	(0:13.03)	(0:12.75)	(0:12.49)	
5	2	BAGGIO	16	61.5	0:12.12	0:27.84	1:43.64	1:27.92 [5]	1:15.80 [6]	1:03.52 [5]	0:50.64 [5]	0:37.98 [3]	+15
		Samantha Spratt		800-600	1400-1200		(0:15.72)	(0:12.12)	(0:12.28)	(0:12.88)	(0:12.66)	(0:12.28)	
6	5	ROYAL SECRETARIAT	7	61.3	0:12.16	0:28.30	1:43.75	1:27.61 [10]	1:15.45 [10]	1:03.21 [10]	0:50.26 [12]	0:37.74 [12]	+11
		Ngakau Hailey		1000-800	1400-1200		(0:16.14)	(0:12.16)	(0:12.24)	(0:12.95)	(0:12.52)	(0:12.48)	
7	1	POETIC JUSTICE	10	61.7	0:12.18	0:28.38	1:44.13	1:27.93 [11]	1:15.75 [11]	1:03.52 [11]	0:50.69 [10]	0:38.10 [13]	+24
		Lily Sutherland		800-600	1400-1200		(0:16.20)	(0:12.18)	(0:12.23)	(0:12.83)	(0:12.59)	(0:12.28)	
8	8	LUCKY LAD	5	60.9	0:12.19	0:28.17	1:44.15	1:28.17 [7]	1:15.98 [9]	1:03.71 [9]	0:50.82 [9]	0:38.18 [9]	+13
		Ace Lawson-Carroll		800-600	1400-1200		(0:15.98)	(0:12.19)	(0:12.27)	(0:12.89)	(0:12.64)	(0:12.39)	
9	14	THE CHOSEN TOSEN	13	61.6	0:12.06	0:28.47	1:44.29	1:28.09 [12]	1:15.82 [13]	1:03.38 [13]	0:50.56 [13]	0:37.83 [14]	+17
		Kazuya Asano		600-400	400-200		(0:16.20)	(0:12.27)	(0:12.44)	(0:12.82)	(0:12.73)	(0:12.44)	
10	13	SHELYS LAST DOLLAR	4	61.1	0:12.06	0:27.80	1:44.83	1:29.09 [6]	1:17.03 [5]	1:04.68 [6]	0:51.82 [6]	0:39.06 [6]	+13
		Kelly Myers		1600-1400	1400-1200		(0:15.74)	(0:12.06)	(0:12.35)	(0:12.86)	(0:12.76)	(0:12.55)	

Scratched: Pacifico (#3), I'll Hava Semillon (#16), Time To Wonder (#17), Night Warrior (#18), Hootie Johnson (#19), Vibrancy (#20), Ride Sally Ride (#21), Mitonic (#22), Sheeze A Breeze (#23), Satin Doll (#24), First Eminent (#25), Sally (#26), Our Easy Street (#27)

Report Created: Wed 19 June 2024 13:43:45 GMT+10 (Note: Timing is based on positional data)

#

Saddle cloth number

DNF Did not finish

DNT Did not track

- [] Position in running at each section and finish
- -:--- No data available at this section
- NA No data available
- Background shading for fastest section



Page 1/18

AUCKLAND THOROUGHBRED SINCE RACING 1874

19 June 2024 - 2:20PM



Track Rating: Heavy 10, Weather: Overcast, Rail Position: +7m Entire

Section Field Time	es						Overall 1:43.10 (0:15.44)	L1400 1:27.66 (0:12.05)	L1200 1:15.61 (0:12.28)	L1000 1:03.33 (0:13.03)	L800 0:50.30 (0:12.75)	L600 0:37.55 (0:12.38)		
Position	#	Horse/Jockey	Barrier	Top Speed [km/h]	Fastest Section	First 400m							Distan Travelled Winner	l From
11	7	JON WARRIOR	6	62.3	0:11.97	0:28.06	1:44.96	1:28.87 [9]	1:16.90 [7]	1:04.63 [7]	0:51.78 [7]	0:39.14 [7]	+5	
		Bridget Grylls		1600-1400	1400-1200		(0:16.09)	(0:11.97)	(0:12.27)	(0:12.85)	(0:12.64)	(0:12.72)		
12	10	SHORT	20	62.0	0:12.05	0:27.48	1:45.14	1:29.71 [1]	1:17.66 [1]	1:05.34 [2]	0:52.33 [2]	0:39.54 [2]	+12	2
		Warren Kennedy		1600-1400	1400-1200		(0:15.43)	(0:12.05)	(0:12.32)	(0:13.01)	(0:12.79)	(0:12.69)		
13	15	ZEE HEIGHTS	3	61.0	0:12.08	0:27.68	1:45.47	1:29.87 [4]	1:17.79 [4]	1:05.53 [4]	0:52.50 [4]	0:39.73 [5]	+8	
		Rihaan Goyaram		1600-1400	1400-1200		(0:15.60)	(0:12.08)	(0:12.26)	(0:13.03)	(0:12.77)	(0:12.81)		
14	11	ZEFFERT	19	64.2	0:12.05	0:27.54	1:45.90	1:30.41 [2]	1:18.36 [3]	1:06.07 [3]	0:53.00 [3]	0:40.24 [4]	+10)
		Tegan Newman		1600-1400	1400-1200		(0:15.49)	(0:12.05)	(0:12.28)	(0:13.07)	(0:12.76)	(0:12.55)		

Scratched: Pacifico (#3), I'll Hava Semillon (#16), Time To Wonder (#17), Night Warrior (#18), Hootie Johnson (#19), Vibrancy (#20), Ride Sally Ride (#21), Mitonic (#22), Sheeze A Breeze (#23), Satin Doll (#24), First Eminent (#25), Sally (#26), Our Easy Street (#27)

Report Created: Wed 19 June 2024 13:43:45 GMT+10 (Note: Timing is based on positional data)

[] Position in running at each section and finish

-:--- No data available at this section

NA No data available

Background shading for fastest section

Saddle cloth number

DNF Did not finish

DNT Did not track



Page 2/18

19 June 2024 - 2:20PM



Track Rating: Heavy 10, Weather: Overcast, Rail Position: +7m Entire



Section Field Tim	es						L400 0:25.17 (0:12.06)	L200 0:13.11 (0:13.11)					
Position	#	Horse/Jockey	Barrier	Top Speed [km/h]	Fastest Section	First 400m			Margin				Distance Travelled From Winner [m]
1	9	POLAMALU	15	61.3	0:11.95	0:29.02	0:25.17 [1]	0:13.11 [1]	1:43.10				
		Maria Sanson		800-600	600-400		(0:12.06)	(0:13.11)					
2	6	STORMS AHEAD	11	61.9	0:12.08	0:28.15	0:25.19 [4]	0:13.11 [2]	0.8L				+18
		Wiremu Pinn		800-600	400-200		(0:12.08)	(0:13.11)		1			
3	4	SHAKING STEVENS	8	63.2	0:12.05	0:28.43	0:25.16 [5]	0:13.11 [4]	1.3L				+22
		Sam Weatherley		800-600	400-200		(0:12.05)	(0:13.11)					
4	12	CHICFLIX	18	62.6	0:12.00	0:27.51	0:25.61 [3]	0:13.27 [5]	3.0L				+5
		Jasmine Fawcett		1600-1400	1400-1200		(0:12.34)	(0:13.27)		1			
5	2	BAGGIO	16	61.5	0:12.12	0:27.84	0:25.69 [2]	0:13.42 [3]	3.0L				+15
		Samantha Spratt		800-600	1400-1200		(0:12.27)	(0:13.42)					
6	5	ROYAL SECRETARIAT	7	61.3	0:12.16	0:28.30	0:25.26 [11]	0:13.05 [6]	3.8L				+11
		Ngakau Hailey		1000-800	1400-1200		(0:12.21)	(0:13.05)		1			
7	1	POETIC JUSTICE	10	61.7	0:12.18	0:28.38	0:25.81 [9]	0:13.43 [7]	5.8L				+24
		Lily Sutherland		800-600	1400-1200		(0:12.38)	(0:13.43)					
8	8	LUCKY LAD	5	60.9	0:12.19	0:28.17	0:25.79 [10]	0:13.37 [8]	6.0L				+13
		Ace Lawson-Carroll		800-600	1400-1200		(0:12.42)	(0:13.37)		1		1	
9	14	THE CHOSEN TOSEN	13	61.6	0:12.06	0:28.47	0:25.39 [14]	0:13.33 [9]	6.8L				+17
		Kazuya Asano		600-400	400-200		(0:12.06)	(0:13.33)					
10	13	SHELYS LAST DOLLAR	4	61.1	0:12.06	0:27.80	0:26.51 [8]	0:13.78 [10]	9.6L				+13
		Kelly Myers		1600-1400	1400-1200		(0:12.73)	(0:13.78)					

Scratched: Pacifico (#3), I'll Hava Semillon (#16), Time To Wonder (#17), Night Warrior (#18), Hootie Johnson (#19), Vibrancy (#20), Ride Sally Ride (#21), Mitonic (#22), Sheeze A Breeze (#23), Satin Doll (#24), First Eminent (#25), Sally (#26), Our Easy Street (#27)

Report Created: Wed 19 June 2024 13:43:45 GMT+10 (Note: Timing is based on positional data)

#

- [] Position in running at each section and finish
- -:---- No data available at this section
- NA No data available
- Background shading for fastest section

DNFDid not finishDNTDid not track

Saddle cloth number



19 June 2024 - 2:20PM

AUCKLAND THOROUGHBRED SINCE RACING 1874



Section Field Time	es						L400 0:25.17 (0:12.06)	L200 0:13.11 (0:13.11)				
Position	#	Horse/Jockey	Barrier	Top Speed [km/h]	Fastest Section	First 400m			Margin			Distance Travelled From Winner [m]
11	7	JON WARRIOR	6	62.3	0:11.97	0:28.06	0:26.42 [12]	0:13.72 [13]	10.3L			+5
		Bridget Grylls		1600-1400	1400-1200		(0:12.70)	(0:13.72)				
12	10	SHORT	20	62.0	0:12.05	0:27.48	0:26.85 [7]	0:14.03 [11]	11.3L			+12
		Warren Kennedy		1600-1400	1400-1200		(0:12.82)	(0:14.03)				
13	15	ZEE HEIGHTS	3	61.0	0:12.08	0:27.68	0:26.92 [13]	0:14.16 [14]	13.1L			+8
		Rihaan Goyaram		1600-1400	1400-1200		(0:12.76)	(0:14.16)				
14	11	ZEFFERT	19	64.2	0:12.05	0:27.54	0:27.69 [6]	0:14.72 [12]	15.5L			+10
		Tegan Newman		1600-1400	1400-1200		(0:12.97)	(0:14.72)				

Scratched: Pacifico (#3), I'll Hava Semillon (#16), Time To Wonder (#17), Night Warrior (#18), Hootie Johnson (#19), Vibrancy (#20), Ride Sally Ride (#21), Mitonic (#22), Sheeze A Breeze (#23), Satin Doll (#24), First Eminent (#25), Sally (#26), Our Easy Street (#27)

Report Created: Wed 19 June 2024 13:43:45 GMT+10 (Note: Timing is based on positional data)

- [] Position in running at each section and finish
- -:--- No data available at this section
- NA No data available
- Background shading for fastest section
- # Saddle cloth number DNF Did not finish
- DNF Did not track

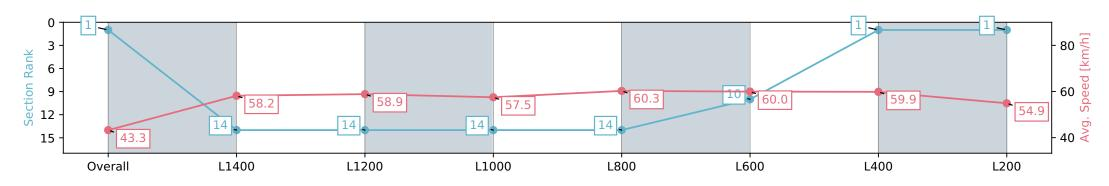


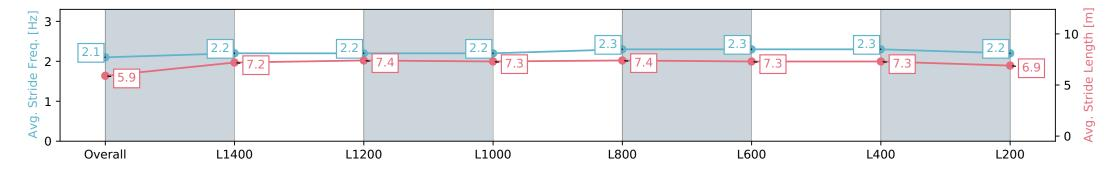
· A^TR ·

PUKEKOHE



Horse/Jockey Name	POLA	MALU/Maria Sanson			Pukek	ohe Park - Professioı	nal	
Finish Rank	1			AUCKLAND	Race 6: S	600m	$\cdot \mathbf{A}^T \mathbf{R} \cdot$	
Fastest Section Time (Section)	0:11.9	5 (L600)			:		PUKEKOHE	
Top Speed [km/h] (Section)	61.3 (L	_800)			Track Rating: Heavy	il Position: +7m		
Race State	Finish	Finished						
Section	Overall	L1400	L1200	L1000	L800	L600	L400	L200
Section Times	1:43.10 [1] (0:16.62)	1:26.48 [14] (0:12.40)	1:14.08 [14] (0:12.25)	1:01.83 [14] (0:12.64)	0:49.19 [14] (0:12.07)	0:37.12 [10] (0:11.95)	0:25.17 [1] (0:12.06)	0:13.11 [1] (0:13.11)
Average Speed [km/h]	43.3	58.2	58.9	57.5	60.3	60.0	59.9	54.9
Top Speed [km/h]	57.6	58.7	60.4	59.1	60.9	61.3	60.9	58.1
Avg. Dist. to Rail [m]	10.2	7.1	5.0	1.7	1.3	1.3	4.5	7.0
Avg. Stride Freq. [Hz]	2.1	2.2	2.2	2.2	2.3	2.3	2.3	2.2
Avg. Stride Length [m]	5.9	7.2	7.4	7.3	7.4	7.3	7.3	6.9





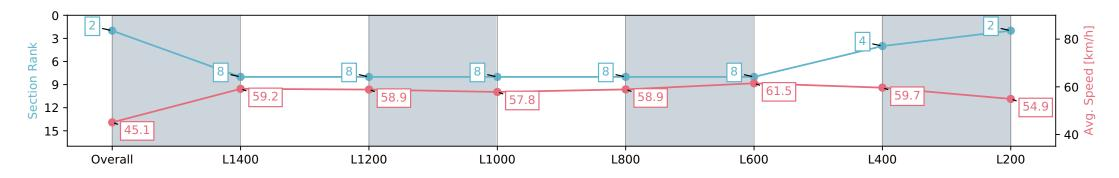
Report Created: Wed 19 June 2024 13:43:49 GMT+10 (Note: Timing is based on positional data)

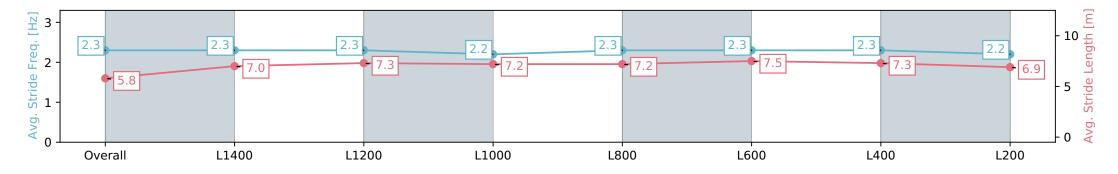
- [] Ranking at each section and finish
- -:--- No data available at this section
- NA No data available



Page 5/18

Horse/Jockey Name STORMS AHEAD/Wiremu Pinn					Pukek	ohe Park - Professio	nal	
Finish Rank	2			AUCKLAND	Race 6: S	.600m	$\cdot \mathbf{A}^{T}\mathbf{R} \cdot$	
Fastest Section Time (Section)	0:12.0	8 (L400)			:		PUKEKOHE	
Top Speed [km/h] (Section)	61.9 (L	_800)			Track Rating: Heavy	il Position: +7m		
Race State	Finish	ed	Track Rating: Heavy 10, Weather: Overcast, Rail Position: +7 Entire					
Section	Overall	L1400	L1200	L1000	L800	L600	L400	L200
Section Times	1:43.24 [2] (0:16.01)	1:27.23 [8] (0:12.14)	1:15.09 [8] (0:12.27)	1:02.82 [8] (0:12.83)	0:49.99 [8] (0:12.69)	0:37.30 [8] (0:12.11)	0:25.19 [4] (0:12.08)	0:13.11 [2] (0:13.11)
Average Speed [km/h]	45.1	59.2	58.9	57.8	58.9	61.5	59.7	54.9
Top Speed [km/h]	58.7	60.8	60.2	58.9	60.9	61.9	61.3	57.5
Avg. Dist. to Rail [m]	7.8	6.2	5.8	5.1	6.8	9.8	12.6	12.1
Avg. Stride Freq. [Hz]	2.3	2.3	2.3	2.2	2.3	2.3	2.3	2.2
Avg. Stride Length [m]	5.8	7.0	7.3	7.2	7.2	7.5	7.3	6.9





Report Created: Wed 19 June 2024 13:43:53 GMT+10 (Note: Timing is based on positional data)

[] Ranking at each section and finish

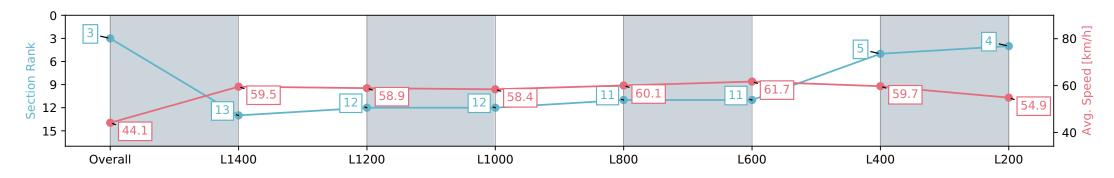
-:--- No data available at this section

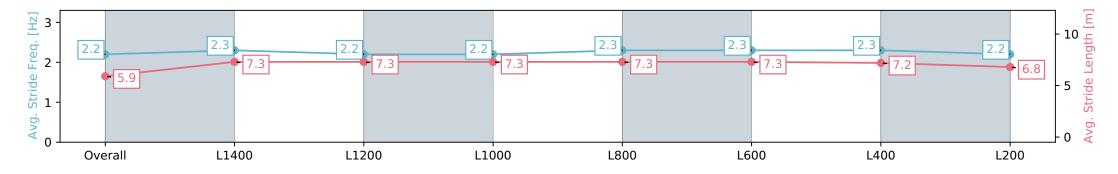
NA No data available





Horse/Jockey Name SHAKING STEVENS/Sam Weatherley					Pukek	ohe Park - Professior	nal	
Finish Rank	3			AUCKLAND	Race 6: S	TELLA ARTOIS 1600 - 1	600m	$\cdot \mathbf{A}^{T}_{R}$
Fastest Section Time (Section)	0:12.0	5 (L400)			:	L9 June 2024 - 2:20PM		PUKEKOHE
Top Speed [km/h] (Section)	63.2 (L	.800)			Track Rating: Heavy	l Position: +7m		
Race State	Finish	ed		Entire				
Section	Overall	L1400	L1200	L1000	L800	L600	L400	L200
Section Times	1:43.33 [3] (0:16.34)	1:26.99 [13] (0:12.09)	1:14.90 [12] (0:12.27)	1:02.63 [12] (0:12.75)	0:49.88 [11] (0:12.54)	0:37.34 [11] (0:12.18)	0:25.16 [5] (0:12.05)	0:13.11 [4] (0:13.11)
Average Speed [km/h]	44.1	59.5	58.9	58.4	60.1	61.7	59.7	54.9
Top Speed [km/h]	58.9	61.0	60.4	60.1	62.5	63.2	62.1	57.8
Avg. Dist. to Rail [m]	6.7	6.0	5.7	6.3	8.0	12.5	15.1	13.8
Avg. Stride Freq. [Hz]	2.2	2.3	2.2	2.2	2.3	2.3	2.3	2.2
Avg. Stride Length [m]	5.9	7.3	7.3	7.3	7.3	7.3	7.2	6.8





Report Created: Wed 19 June 2024 13:43:56 GMT+10 (Note: Timing is based on positional data)

[] Ranking at each section and finish

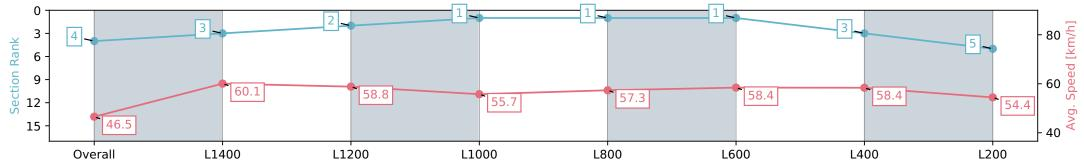
-:--- No data available at this section

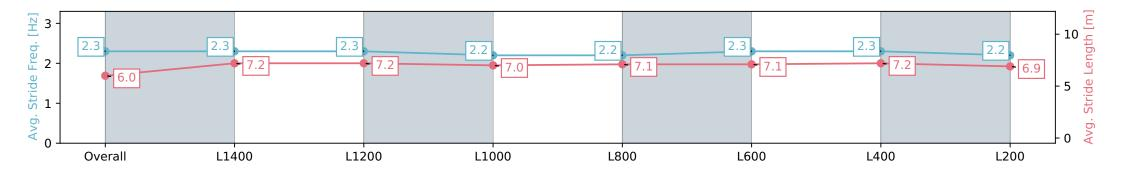
NA No data available



Page 7/18

Horse/Jockey Name	CHICF	LIX/Jasmine Fawcett			Pukek	ohe Park - Professio	nal		
Finish Rank	4			AUCKLAND	Race 6: S	TELLA ARTOIS 1600 - 1	L600m	$\cdot \mathbf{A}^{T}\mathbf{R} \cdot$	
Fastest Section Time (Section)	0:12.0	0 (L1400)					PUKEKOHE		
Top Speed [km/h] (Section)	62.6 (0	Overall)			Track Rating: Heavy	10, Weather: Overcast, Ra	ul Position: +7m		
Race State	Finish	ed				Entire			
Section	Overall	L1400	L1200	L1000	L800	L600	L400	L200	
Section Times	1:43.64 [4] (0:15.51)	1:28.13 [3] (0:12.00)	1:16.13 [2] (0:12.25)	1:03.88 [1] (0:13.03)	0:50.85 [1] (0:12.75)	0:38.10 [1] (0:12.49)	0:25.61 [3] (0:12.34)	0:13.27 [5] (0:13.27)	
Average Speed [km/h]	46.5	60.1	58.8	55.7	57.3	58.4	58.4	54.4	
Top Speed [km/h]	62.6	62.0	59.7	57.3	58.3	60.7	60.2	55.9	
Avg. Dist. to Rail [m]	11.2	4.6	2.7	1.9	2.5	4.7	8.2	9.1	
Avg. Stride Freq. [Hz]	2.3	2.3	2.3	2.2	2.2	2.3	2.3	2.2	
Avg. Stride Length [m]	6.0	7.2	7.2	7.0	7.1	7.1	7.2	6.9	
0			1	1-	1_				





Report Created: Wed 19 June 2024 13:44:00 GMT+10 (Note: Timing is based on positional data)

[] Ranking at each section and finish

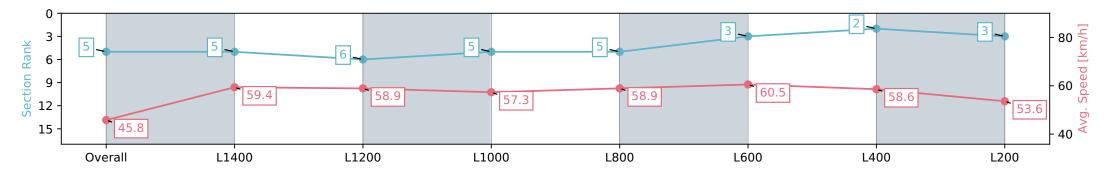
-:--- No data available at this section

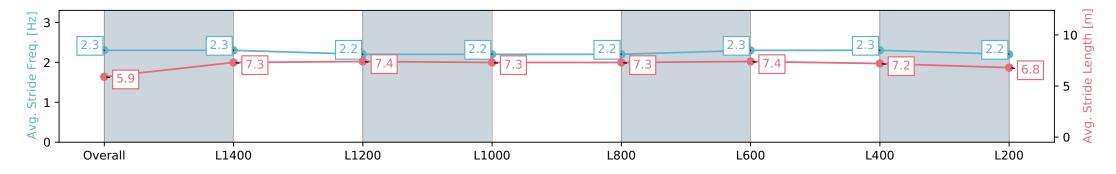
NA No data available



Page 8/18

Horse/Jockey Name	BAGG	iIO/Samantha Spratt			Pukek	ohe Park - Professio	nal	
Finish Rank	5			AUCKLAND	Race 6: S	.600m	$\cdot \mathbf{A}^{T}\mathbf{R}$.	
Fastest Section Time (Section)	0:12.1	2 (L1400)			:	19 June 2024 - 2:20PM		PUKEKOHE
Top Speed [km/h] (Section)	61.5 (L	_800)			Track Rating: Heavy	il Position: +7m		
Race State	Finish	ed			Entire			
Section	Overall	L1400	L1200	L1000	L800	L600	L400	L200
Section Times	1:43.64 [5] (0:15.72)	1:27.92 [5] (0:12.12)	1:15.80 [6] (0:12.28)	1:03.52 [5] (0:12.88)	0:50.64 [5] (0:12.66)	0:37.98 [3] (0:12.28)	0:25.69 [2] (0:12.27)	0:13.42 [3] (0:13.42)
Average Speed [km/h]	45.8	59.4	58.9	57.3	58.9	60.5	58.6	53.6
Top Speed [km/h]	60.1	60.1	59.8	58.0	60.1	61.5	60.5	56.4
Avg. Dist. to Rail [m]	9.9	6.2	5.5	4.7	6.3	8.9	10.3	10.8
Avg. Stride Freq. [Hz]	2.3	2.3	2.2	2.2	2.2	2.3	2.3	2.2
Avg. Stride Length [m]	5.9	7.3	7.4	7.3	7.3	7.4	7.2	6.8



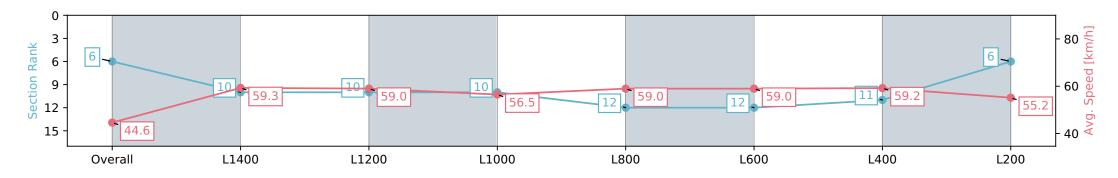


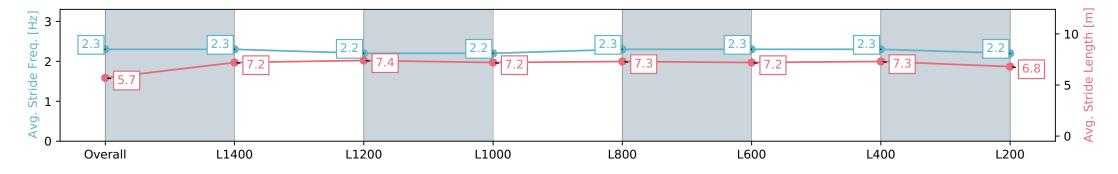
Report Created: Wed 19 June 2024 13:44:04 GMT+10 (Note: Timing is based on positional data)

- [] Ranking at each section and finish
- -:--- No data available at this section
- NA No data available



orse/Jockey Name ROYAL SECRETARIAT/Ngakau Hailey					Pukek	ohe Park - Professio	nal		
Finish Rank	6			AUCKLAND	Race 6: S	.600m	$\cdot \mathbf{A}^T \mathbf{R} \cdot$		
Fastest Section Time (Section)	0:12.1	6 (L1400)			:		PUKEKOHE		
Top Speed [km/h] (Section)	61.3 (l	_1000)			Track Rating: Heavy	il Position: +7m			
Race State	Finish	Finished			Entire				
Section	Overall	L1400	L1200	L1000	L800	L600	L400	L200	
Section Times	1:43.75 [6] (0:16.14)	1:27.61 [10] (0:12.16)	1:15.45 [10] (0:12.24)	1:03.21 [10] (0:12.95)	0:50.26 [12] (0:12.52)	0:37.74 [12] (0:12.48)	0:25.26 [11] (0:12.21)	0:13.05 [6] (0:13.05)	
Average Speed [km/h]	44.6	59.3	59.0	56.5	59.0	59.0	59.2	55.2	
Top Speed [km/h]	58.8	59.9	60.0	58.0	61.3	60.5	60.4	57.0	
Avg. Dist. to Rail [m]	6.4	4.8	3.5	3.1	4.5	6.8	7.7	8.4	
Avg. Stride Freq. [Hz]	2.3	2.3	2.2	2.2	2.3	2.3	2.3	2.2	
Avg. Stride Length [m]	5.7	7.2	7.4	7.2	7.3	7.2	7.3	6.8	





Report Created: Wed 19 June 2024 13:44:08 GMT+10 (Note: Timing is based on positional data)

[] Ranking at each section and finish

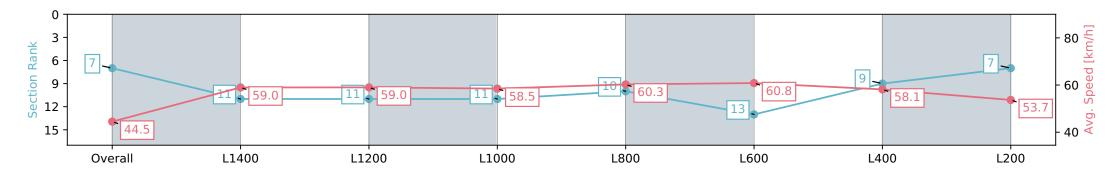
-:--- No data available at this section

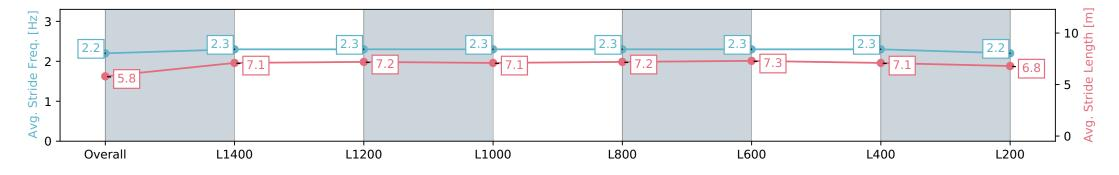
NA No data available



Page 10/18

Horse/Jockey Name	POET	IC JUSTICE/Lily Suther	land		Pukek	ohe Park - Professior	nal	
Finish Rank	7			AUCKLAND	Race 6: S	TELLA ARTOIS 1600 - 1	600m	· A ^T R ·
Fastest Section Time (Section)	0:12.1	8 (L1400)			:		PUKEKOHE	
Top Speed [km/h] (Section)	61.7 (l	_800)			Track Rating: Heavy	l Position: +7m		
Race State	Finish	ed		Track Rating: Heavy 10, Weather: Overcast, Rail Position: +7m Entire				
Section	Overall	L1400	L1200	L1000	L800	L600	L400	L200
Section Times	1:44.13 [7] (0:16.20)	1:27.93 [11] (0:12.18)	1:15.75 [11] (0:12.23)	1:03.52 [11] (0:12.83)	0:50.69 [10] (0:12.59)	0:38.10 [13] (0:12.28)	0:25.81 [9] (0:12.38)	0:13.43 [7] (0:13.43)
Average Speed [km/h]	44.5	59.0	59.0	58.5	60.3	60.8	58.1	53.7
Top Speed [km/h]	59.6	59.7	60.5	59.7	61.6	61.7	60.0	56.0
Avg. Dist. to Rail [m]	7.9	7.4	6.6	7.5	8.9	10.5	12.9	13.1
Avg. Stride Freq. [Hz]	2.2	2.3	2.3	2.3	2.3	2.3	2.3	2.2
Avg. Stride Length [m]	5.8	7.1	7.2	7.1	7.2	7.3	7.1	6.8





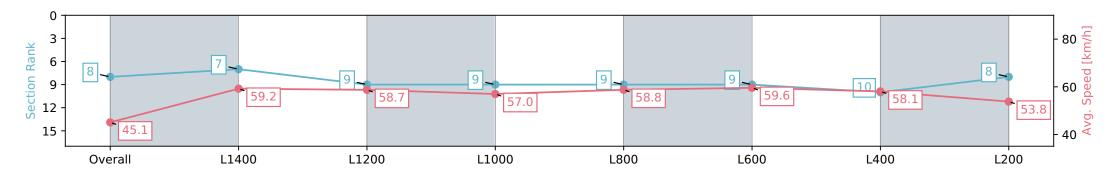
Report Created: Wed 19 June 2024 13:44:11 GMT+10 (Note: Timing is based on positional data)

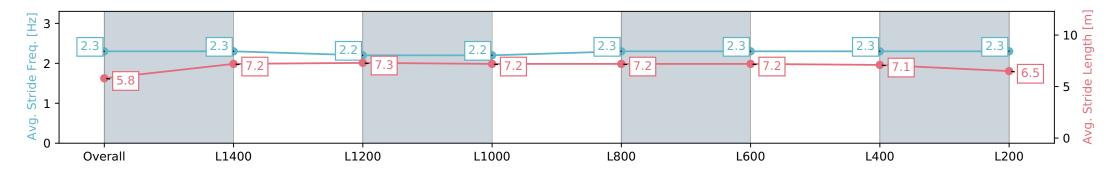
- [] Ranking at each section and finish
- -:--- No data available at this section
- NA No data available



Page 11/18

Horse/Jockey Name	LUCK	Y LAD/Ace Lawson-Ca	rroll						
Finish Rank	8			AUCKLAND	Race 6: STELLA ARTOIS 1600 - 1600m			PUKEKOHE	
Fastest Section Time (Section)	0:12.1	0:12.19 (L1400)							
Top Speed [km/h] (Section)	60.9 (L	_800)			CING 🚥 19 June 2024 - 2:20PM Track Rating: Heavy 10, Weather: Overcast, Rail Position: +7m				
Race State	Finish	ed							
Section	Overall	L1400	L1200	L1000	L800	L600	L400	L200	
Section Times	1:44.15 [8] (0:15.98)	1:28.17 [7] (0:12.19)	1:15.98 [9] (0:12.27)	1:03.71 [9] (0:12.89)	0:50.82 [9] (0:12.64)	0:38.18 [9] (0:12.39)	0:25.79 [10] (0:12.42)	0:13.37 [8] (0:13.37)	
Average Speed [km/h]	45.1	59.2	58.7	57.0	58.8	59.6	58.1	53.8	
Top Speed [km/h]	58.0	60.7	60.2	58.0	60.9	60.9	60.0	55.5	
Avg. Dist. to Rail [m]	5.0	4.9	4.6	3.9	5.1	8.2	11.6	12.8	
Avg. Stride Freq. [Hz]	2.3	2.3	2.2	2.2	2.3	2.3	2.3	2.3	
Avg. Stride Length [m]	5.8	7.2	7.3	7.2	7.2	7.2	7.1	6.5	





Report Created: Wed 19 June 2024 13:44:15 GMT+10 (Note: Timing is based on positional data)

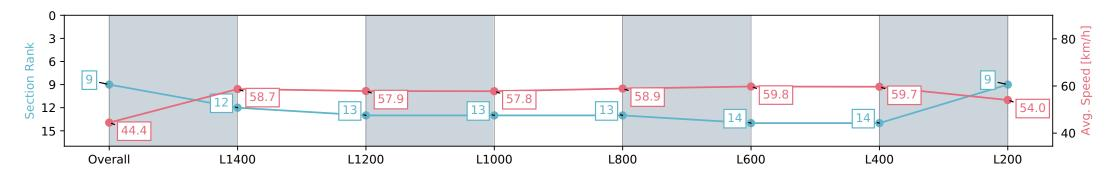
[] Ranking at each section and finish

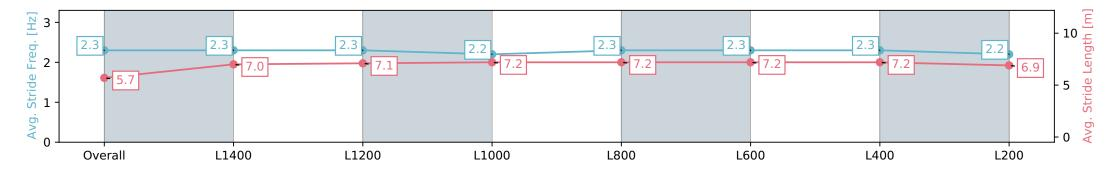
-:--- No data available at this section

NA No data available



Horse/Jockey Name	THE C	HOSEN TOSEN/Kazuy	a Asano					
Finish Rank	9			AUCKLAND	Race 6: STELLA ARTOIS 1600 - 1600m			$\cdot \mathbf{A}^{T}\mathbf{R}$.
Fastest Section Time (Section)	0:12.0	6 (L400)			1			
Top Speed [km/h] (Section)	61.6 (L	_600)			Track Rating: Heavy	10, Weather: Overcast, Ra	il Position: +7m	
Race State	Finish	ed						
Section	Overall	L1400	L1200	L1000	L800	L600	L400	L200
Section Times	1:44.29 [9] (0:16.20)	1:28.09 [12] (0:12.27)	1:15.82 [13] (0:12.44)	1:03.38 [13] (0:12.82)	0:50.56 [13] (0:12.73)	0:37.83 [14] (0:12.44)	0:25.39 [14] (0:12.06)	0:13.33 [9] (0:13.33)
Average Speed [km/h]	44.4	58.7	57.9	57.8	58.9	59.8	59.7	54.0
Top Speed [km/h]	58.9	59.7	59.0	58.7	59.7	61.4	61.6	55.2
Avg. Dist. to Rail [m]	9.3	8.6	7.2	4.4	7.3	10.6	14.2	12.5
Avg. Stride Freq. [Hz]	2.3	2.3	2.3	2.2	2.3	2.3	2.3	2.2
Avg. Stride Length [m]	5.7	7.0	7.1	7.2	7.2	7.2	7.2	6.9





Report Created: Wed 19 June 2024 13:44:19 GMT+10 (Note: Timing is based on positional data)

[] Ranking at each section and finish

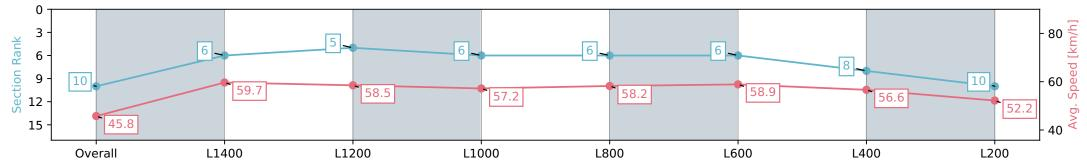
-:--- No data available at this section

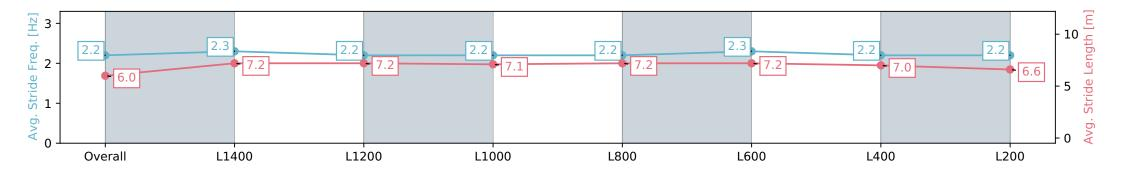
NA No data available



Page 13/18

Horse/Jockey Name	SHELY	'S LAST DOLLAR/Kell	y Myers	Pukekohe Park - Professional				
Finish Rank	10			AUCKLAND	Race 6: STELLA ARTOIS 1600 - 1600m			$\cdot \mathbf{A}^{T}\mathbf{R} \cdot$
Fastest Section Time (Section)	0:12.00	6 (L1400)					PUKEKOHE	
Top Speed [km/h] (Section)	61.1 (C	Overall)			Track Rating: Heavy	10, Weather: Overcast, Ra	il Position: +7m	
Race State	Finish	ed			Entire			
Section	Overall	L1400	L1200	L1000	L800	L600	L400	L200
Section Times	1:44.83 [10] (0:15.74)	1:29.09 [6] (0:12.06)	1:17.03 [5] (0:12.35)	1:04.68 [6] (0:12.86)	0:51.82 [6] (0:12.76)	0:39.06 [6] (0:12.55)	0:26.51 [8] (0:12.73)	0:13.78 [10] (0:13.78)
Average Speed [km/h]	45.8	59.7	58.5	57.2	58.2	58.9	56.6	52.2
Top Speed [km/h]	61.1	60.5	60.2	57.8	59.9	59.6	58.6	54.2
Avg. Dist. to Rail [m]	4.3	5.5	4.7	3.8	5.4	8.6	11.8	11.6
Avg. Stride Freq. [Hz]	2.2	2.3	2.2	2.2	2.2	2.3	2.2	2.2
Avg. Stride Length [m]	6.0	7.2	7.2	7.1	7.2	7.2	7.0	6.6





Report Created: Wed 19 June 2024 13:44:22 GMT+10 (Note: Timing is based on positional data)

[] Ranking at each section and finish

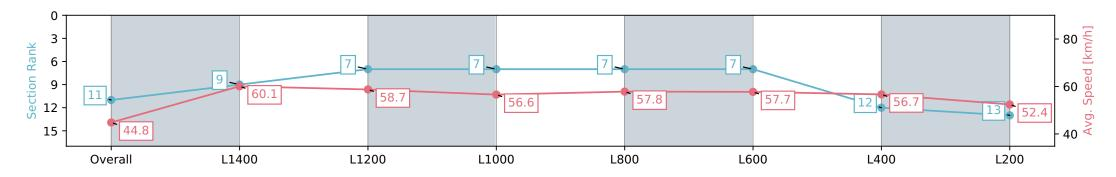
-:--- No data available at this section

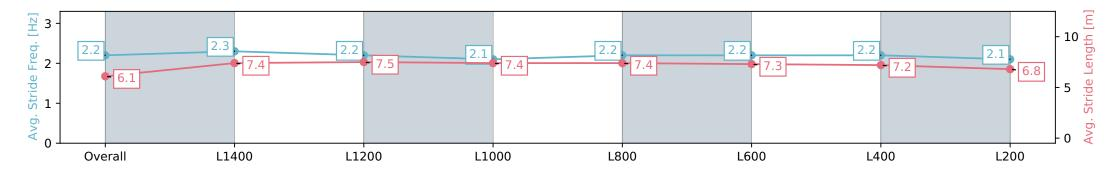
NA No data available



Page 14/18

Horse/Jockey Name	JON W	/ARRIOR/Bridget Gryll	s					
Finish Rank	11 0:11.97 (L1400)			AUCKLAND	Race 6: STELLA ARTOIS 1600 - 1600m			$\cdot \mathbf{A}^T \mathbf{R} \cdot$
Fastest Section Time (Section)					:		PUKEKOHE	
Top Speed [km/h] (Section)	62.3 (C	Overall)			Track Rating: Heavy	10, Weather: Overcast, Ra	il Position: +7m	
Race State	Finish	ed						
Section	Overall	L1400	L1200	L1000	L800	L600	L400	L200
Section Times	1:44.96 [11] (0:16.09)	1:28.87 [9] (0:11.97)	1:16.90 [7] (0:12.27)	1:04.63 [7] (0:12.85)	0:51.78 [7] (0:12.64)	0:39.14 [7] (0:12.72)	0:26.42 [12] (0:12.70)	0:13.72 [13] (0:13.72)
Average Speed [km/h]	44.8	60.1	58.7	56.6	57.8	57.7	56.7	52.4
Top Speed [km/h]	62.3	61.9	59.8	58.7	58.7	58.8	58.5	54.4
Avg. Dist. to Rail [m]	3.2	1.4	1.5	1.2	2.8	5.4	6.4	6.0
Avg. Stride Freq. [Hz]	2.2	2.3	2.2	2.1	2.2	2.2	2.2	2.1
Avg. Stride Length [m]	6.1	7.4	7.5	7.4	7.4	7.3	7.2	6.8





Report Created: Wed 19 June 2024 13:44:26 GMT+10 (Note: Timing is based on positional data)

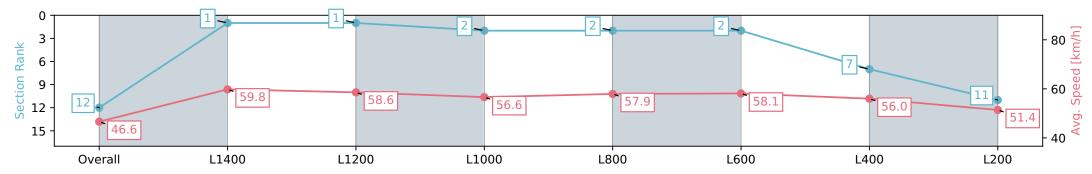
[] Ranking at each section and finish

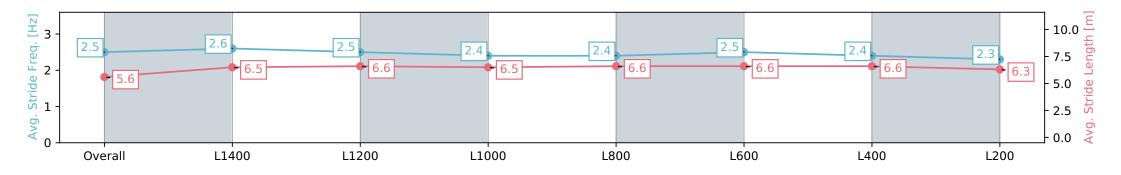
-:--- No data available at this section

NA No data available

Page 15/18

Horse/Jockey Name	SHOR	T/Warren Kennedy							
Finish Rank	12			AUCKLAND	Race 6: STELLA ARTOIS 1600 - 1600m			$\cdot \mathbf{A}^{T}\mathbf{R} \cdot$	
Fastest Section Time (Section)	0:12.0	5 (L1400)			19 June 2024 - 2:20PM			PUKEKOHE	
Top Speed [km/h] (Section)	62.0 (C	Overall)			Track Rating: Heavy	10, Weather: Overcast, Ra	il Position: +7m		
Race State	Finish	ed			Entire				
Section	Overall	L1400	L1200	L1000	L800	L600	L400	L200	
Section Times	1:45.14 [12] (0:15.43)	1:29.71 [1] (0:12.05)	1:17.66 [1] (0:12.32)	1:05.34 [2] (0:13.01)	0:52.33 [2] (0:12.79)	0:39.54 [2] (0:12.69)	0:26.85 [7] (0:12.82)	0:14.03 [11] (0:14.03)	
Average Speed [km/h]	46.6	59.8	58.6	56.6	57.9	58.1	56.0	51.4	
Top Speed [km/h]	61.7	62.0	59.9	59.3	59.7	60.8	58.5	54.0	
Avg. Dist. to Rail [m]	13.1	6.6	5.4	4.0	5.3	6.4	7.3	6.6	
Avg. Stride Freq. [Hz]	2.5	2.6	2.5	2.4	2.4	2.5	2.4	2.3	
Avg. Stride Length [m]	5.6	6.5	6.6	6.5	6.6	6.6	6.6	6.3	





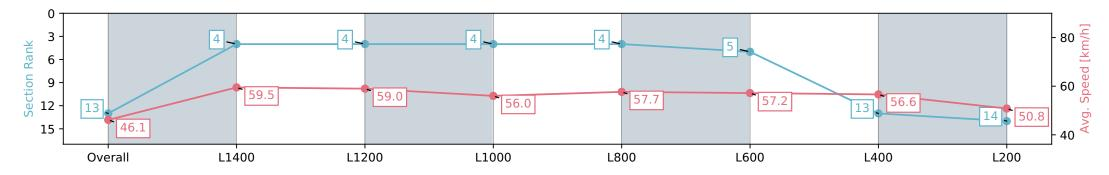
Report Created: Wed 19 June 2024 13:44:29 GMT+10 (Note: Timing is based on positional data)

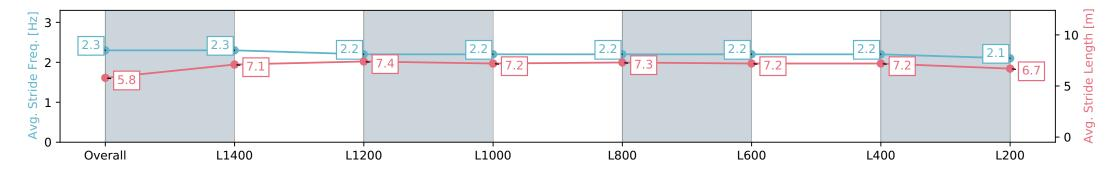
- [] Ranking at each section and finish
- -:--- No data available at this section
- NA No data available



Page 16/18

Horse/Jockey Name	ZEE H	EIGHTS/Rihaan Goyar	am					
Finish Rank	13			AUCKLAND	Race 6: STELLA ARTOIS 1600 - 1600m			$\cdot \mathbf{A}^{T}\mathbf{R}$.
Fastest Section Time (Section)	0:12.0	8 (L1400)			:		PUKEKOHE	
Top Speed [km/h] (Section)	61.0 (0	Overall)			Track Rating: Heavy	10, Weather: Overcast, Ra	il Position: +7m	
Race State	Finish	ed						
Section	Overall	L1400	L1200	L1000	L800	L600	L400	L200
Section Times	1:45.47 [13] (0:15.60)	1:29.87 [4] (0:12.08)	1:17.79 [4] (0:12.26)	1:05.53 [4] (0:13.03)	0:52.50 [4] (0:12.77)	0:39.73 [5] (0:12.81)	0:26.92 [13] (0:12.76)	0:14.16 [14] (0:14.16)
Average Speed [km/h]	46.1	59.5	59.0	56.0	57.7	57.2	56.6	50.8
Top Speed [km/h]	61.0	60.9	60.0	57.4	59.0	58.5	58.2	53.7
Avg. Dist. to Rail [m]	3.6	4.2	3.4	2.9	4.0	5.3	7.7	7.7
Avg. Stride Freq. [Hz]	2.3	2.3	2.2	2.2	2.2	2.2	2.2	2.1
Avg. Stride Length [m]	5.8	7.1	7.4	7.2	7.3	7.2	7.2	6.7





Report Created: Wed 19 June 2024 13:44:33 GMT+10 (Note: Timing is based on positional data)

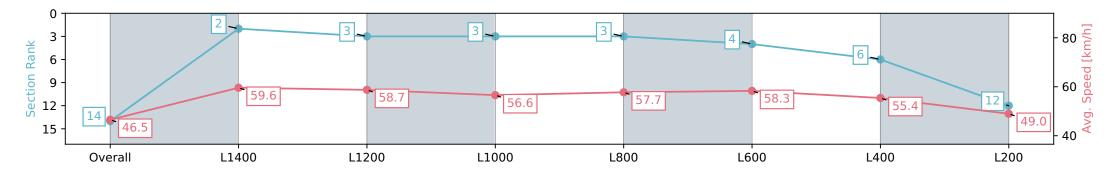
[] Ranking at each section and finish

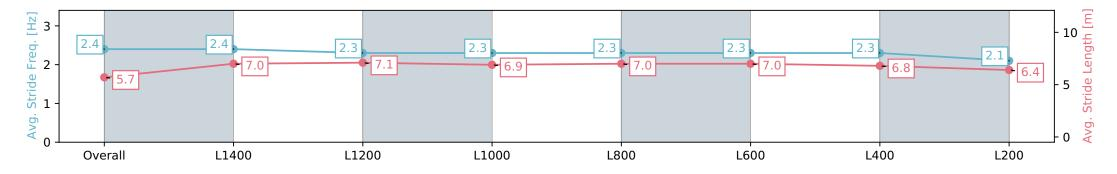
-:--- No data available at this section

NA No data available

Page 17/18

Horse/Jockey Name	ZEFFE	RT/Tegan Newman						
Finish Rank	14			AUCKLAND	Race 6: STELLA ARTOIS 1600 - 1600m		· A ^T R ·	
Fastest Section Time (Section)	Section) 0:12.05 (L1400)						PUKEKOHE	
Top Speed [km/h] (Section)	64.2 (0	Overall)			Track Rating: Heavy	10, Weather: Overcast, Ra	il Position: +7m	
Race State	Finish	ed						
Section	Overall	L1400	L1200	L1000	L800	L600	L400	L200
Section Times	1:45.90 [14] (0:15.49)	1:30.41 [2] (0:12.05)	1:18.36 [3] (0:12.28)	1:06.07 [3] (0:13.07)	0:53.00 [3] (0:12.76)	0:40.24 [4] (0:12.55)	0:27.69 [6] (0:12.97)	0:14.72 [12] (0:14.72)
Average Speed [km/h]	46.5	59.6	58.7	56.6	57.7	58.3	55.4	49.0
Top Speed [km/h]	64.2	62.3	60.3	57.8	58.9	59.7	57.9	52.5
Avg. Dist. to Rail [m]	13.3	7.4	4.9	4.5	4.1	4.8	8.0	9.4
Avg. Stride Freq. [Hz]	2.4	2.4	2.3	2.3	2.3	2.3	2.3	2.1
Avg. Stride Length [m]	5.7	7.0	7.1	6.9	7.0	7.0	6.8	6.4





Report Created: Wed 19 June 2024 13:44:37 GMT+10 (Note: Timing is based on positional data)

[] Ranking at each section and finish

-:--- No data available at this section

NA No data available

Page 18/18