# **Pukekohe Park**

Race 3: TAB NZ 1200 - 1200m

01 June 2024 - 2:06PM



Track Rating: Heavy 9, Weather: Overcast, Rail Position: +4m Entire

Section Field Time	es						Overall 1:13.56 (0:13.79)	L1000 0:59.77 (0:11.52)	L800 0:48.25 (0:12.16)	L600 0:36.10 (0:12.02)	L400 0:24.07 (0:11.64)	L200 0:12.43 (0:12.43)		
Position	#	Horse/Jockey	Barrier	Top Speed [km/h]	Fastest Section	First 400m							Margin	Distance Travelled From Winner [m]
1	14	MOVING MELODY	20	64.8	0:11.46	0:26.39	1:13.56	0:59.16 [13]	0:47.17 [13]	0:35.45 [12]	0:23.89 [4]	0:12.43 [1]	1:13.56	
		Triston Moodley		800-600	400-200		(0:14.40)	(0:11.99)	(0:11.72)	(0:11.56)	(0:11.46)	(0:12.43)		
2	11	FLUTTERBELLE	11	65.7	0:11.52	0:25.30	1:13.63	0:59.85 [1]	0:48.33 [1]	0:36.13 [2]	0:24.08 [2]	0:12.48 [2]	0.5L	-14
		Courtney Barnes		1200-1000	1000-800		(0:13.78)	(0:11.52)	(0:12.20)	(0:12.05)	(0:11.60)	(0:12.48)		
3	5	DELZ ABEEL	7	64.6	0:11.48	0:25.48	1:13.65	0:59.80 [3]	0:48.17 [3]	0:35.94 [4]	0:23.95 [5]	0:12.47 [4]	0.8L	-14
		Kelly Myers		1200-1000	400-200		(0:13.85)	(0:11.63)	(0:12.23)	(0:11.99)	(0:11.48)	(0:12.47)		
4	6	KERBLINE	15	65.4	0:11.55	0:25.34	1:13.91	1:00.12 [2]	0:48.57 [2]	0:36.45 [1]	0:24.43 [1]	0:12.75 [3]	2.0L	-10
		Samantha Spratt		1200-1000	1000-800		(0:13.79)	(0:11.55)	(0:12.12)	(0:12.02)	(0:11.68)	(0:12.75)		
5	2	CARTER RUSSELL	13	64.3	0:11.68	0:25.68	1:14.00	1:00.00 [7]	0:48.32 [5]	0:36.31 [3]	0:24.36 [3]	0:12.56 [7]	2.5L	-8
		Wiremu Pinn		1200-1000	1000-800		(0:14.00)	(0:11.68)	(0:12.01)	(0:11.95)	(0:11.80)	(0:12.56)		
6	1	THE EXPONENT	16	65.5	0:11.55	0:25.86	1:14.01	1:00.05 [5]	0:48.15 [8]	0:36.11 [8]	0:24.18 [6]	0:12.63 [5]	2.8L	-2
		Owen Bosson		1200-1000	400-200		(0:13.96)	(0:11.90)	(0:12.04)	(0:11.93)	(0:11.55)	(0:12.63)		
7	7	REVUELTO	2	65.8	0:11.56	0:26.20	1:14.05	0:59.67 [12]	0:47.85 [11]	0:35.94 [11]	0:24.22 [7]	0:12.66 [6]	2.8L	-7
		Sam Weatherley		800-600	400-200		(0:14.38)	(0:11.82)	(0:11.91)	(0:11.72)	(0:11.56)	(0:12.66)		
8	13	MOELLE	17	65.3	0:11.66	0:25.97	1:14.41	1:00.21 [9]	0:48.44 [10]	0:36.40 [9]	0:24.38 [11]	0:12.72 [8]	4.8L	-4
		Ngakau Hailey		1200-1000	400-200		(0:14.20)	(0:11.77)	(0:12.04)	(0:12.02)	(0:11.66)	(0:12.72)		
9	3	FOREVER YOUNG	19	64.4	0:11.66	0:26.43	1:14.57	0:59.99 [14]	0:48.14 [14]	0:36.41 [13]	0:24.39 [13]	0:12.73 [9]	5.8L	-8
		Bailey Rogerson		1000-800	400-200		(0:14.57)	(0:11.85)	(0:11.73)	(0:12.02)	(0:11.66)	(0:12.73)		
10	8	OVERSTATE	9	64.5	0:11.61	0:25.61	1:14.86	1:00.86 [6]	0:49.25 [4]	0:37.02 [5]	0:24.88 [10]	0:13.00 [10]	7.3L	-8
		Vincent Colgan		1200-1000	1000-800		(0:14.00)	(0:11.61)	(0:12.23)	(0:12.14)	(0:11.88)	(0:13.00)		

Scratched: Dan Vegas (#4), Quill (#16), Staphanos Queen (#17), Esperimento (#18), Swiss Lotta (#19), Rareza (#20), Murch (#21), Paradise Thunder (#22)

Report Created: Sat 01 June 2024 12:23:50 GMT+10 (Note: Timing is based on positional data)

Position in running at each section and finish

**AUCKLAND** 

THOROUGHBRED
SINCE RACING 1874

Saddle cloth number No data available at this section **DNF** Did not finish

No data available Background shading for fastest section **DNT** Did not track



Page 1/16

## **Pukekohe Park**



01 June 2024 - 2:06PM



Track Rating: Heavy 9, Weather: Overcast, Rail Position: +4m Entire

Section Field Time	es						Overall 1:13.56 (0:13.79)	L1000 0:59.77 (0:11.52)	L800 0:48.25 (0:12.16)	L600 0:36.10 (0:12.02)	L400 0:24.07 (0:11.64)	L200 0:12.43 (0:12.43)		
Position	#	Horse/Jockey	Barrier	Top Speed [km/h]	Fastest Section	First 400m							Margin	Distance Travelled From Winner [m]
11	9	BOSUN	10	64.0	0:11.78	0:26.35	1:14.88	1:00.56 [11]	0:48.53 [12]	0:36.67 [14]	0:24.57 [14]	0:12.79 [13]	7.3L	-1
		Niranjan Parmar		1200-1000	400-200		(0:14.32)	(0:12.03)	(0:11.86)	(0:12.10)	(0:11.78)	(0:12.79)		
12	12	MARGALIT	5	63.6	0:11.67	0:25.84	1:15.50	1:01.33 [8]	0:49.66 [7]	0:37.64 [6]	0:25.57 [9]	0:13.56 [11]	10.8L	-11
		Ashvin Goindasamy		1200-1000	1000-800		(0:14.17)	(0:11.67)	(0:12.02)	(0:12.07)	(0:12.01)	(0:13.56)		
13	10	VIBRANCY	3	63.0	0:11.79	0:25.71	1:15.69	1:01.77 [4]	0:49.98 [6]	0:37.82 [7]	0:25.77 [8]	0:13.71 [12]	11.8L	-14
		Jessica Allen		1200-1000	1000-800		(0:13.92)	(0:11.79)	(0:12.16)	(0:12.05)	(0:12.06)	(0:13.71)		
14	15	TIMELESS	1	63.6	0:11.68	0:25.94	1:15.81	1:01.55 [10]	0:49.87 [9]	0:37.73 [10]	0:25.69 [12]	0:13.57 [14]	12.5L	-15
		Jasmine Fawcett		1200-1000	1000-800		(0:14.26)	(0:11.68)	(0:12.14)	(0:12.04)	(0:12.12)	(0:13.56)		

Scratched: Dan Vegas (#4), Quill (#16), Staphanos Queen (#17), Esperimento (#18), Swiss Lotta (#19), Rareza (#20), Murch (#21), Paradise Thunder (#22)

Report Created: Sat 01 June 2024 12:23:50 GMT+10 (Note: Timing is based on positional data)

[] Position in running at each section and finish
-:--- No data available at this section

**AUCKLAND** 

THOROUGHBRED

SINCE RACING 1874

h # Saddle cloth number **DNF** Did not finish

NA No data available

Background shading for fastest section

**DNT** Did not track



Horse/Jockey Name **MOVING MELODY/Triston Moodley Finish Rank** 1

64.8 (L800)

**Fastest Section Time (Section)** 

Top Speed [km/h] (Section)

0:11.46 (L400)

AUCKLAND THOROUGHBRED SINCE RACING 1834

#### **Pukekohe Park - Professional**

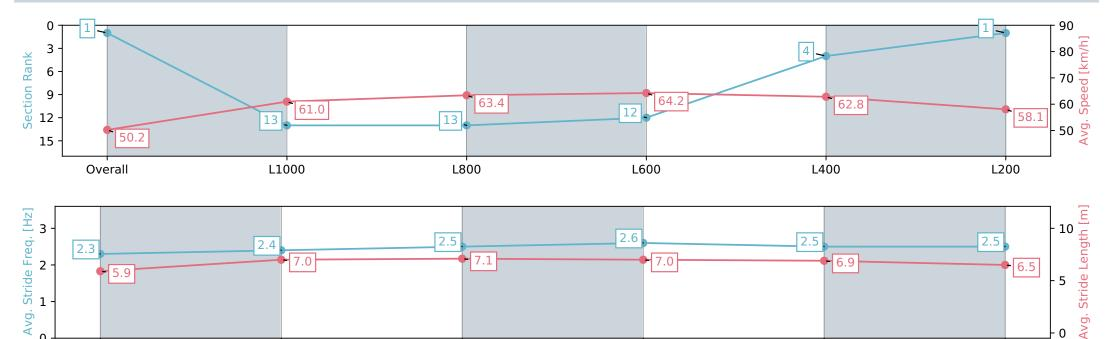
Race 3: TAB NZ 1200 - 1200m



01 June 2024 - 2:06PM

Track Rating: Heavy 9, Weather: Overcast, Rail Position: +4m Entire

Race State	Finished		Track Rating: Heavy 9, Weather: Overcast, Rail Position: +4m Entire					
Section	Overall	L1000	L800	L600	L400	L200		
Section Times	1:13.56 [1] (0:14.40)	0:59.16 [13] (0:11.99)	0:47.17 [13] (0:11.72)	0:35.45 [12] (0:11.56)	0:23.89 [4] (0:11.46)	0:12.43 [1] (0:12.43)		
Average Speed [km/h]	50.2	61.0	63.4	64.2	62.8	58.1		
Top Speed [km/h]	62.9	63.0	64.7	64.8	64.6	60.6		
Avg. Dist. to Rail [m]	9.7	2.8	5.8	8.6	10.1	12.1		
Avg. Stride Freq. [Hz]	2.3	2.4	2.5	2.6	2.5	2.5		
Avg. Stride Length [m]	5.9	7.0	7.1	7.0	6.9	6.5		



L600

L800

Report Created: Sat 01 June 2024 12:23:52 GMT+10 (Note: Timing is based on positional data)

L1000

Ranking at each section and finish

No data available at this section

Overall

No data available NA



L200

Horse/Jockey Name **FLUTTERBELLE/Courtney Barnes** 

2 **Finish Rank** 

**Fastest Section Time (Section)** 

Top Speed [km/h] (Section)

Race State

0:11.52 (L1000)

**Finished** 

AUCKLAND THOROUGHBRED SINCE RACING 1834 **65.7 (Overall)** 

**Pukekohe Park - Professional** 

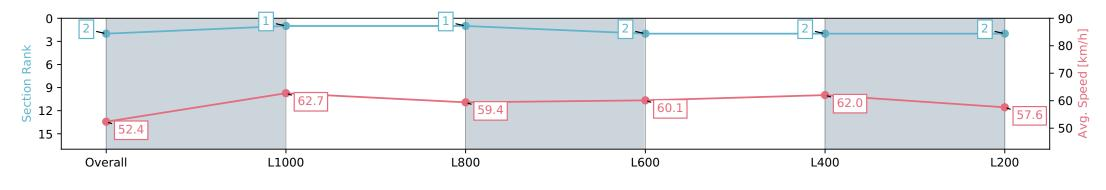
Race 3: TAB NZ 1200 - 1200m

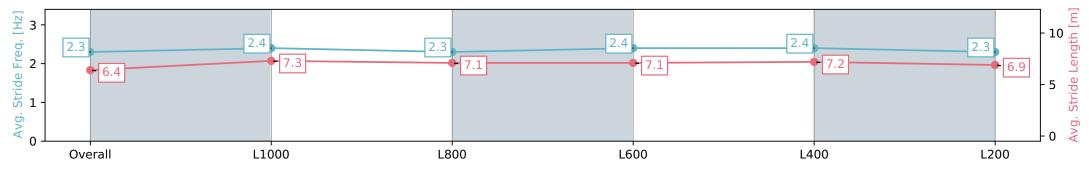


01 June 2024 - 2:06PM

Track Rating: Heavy 9, Weather: Overcast, Rail Position: +4m Entire

rade diate	i illioned					
Section	Overall	L1000	L800	L600	L400	L200
Section Times	1:13.63 [2] (0:13.78)	0:59.85 [1] (0:11.52)	0:48.33 [1] (0:12.20)	0:36.13 [2] (0:12.05)	0:24.08 [2] (0:11.60)	0:12.48 [2] (0:12.48)
Average Speed [km/h]	52.4	62.7	59.4	60.1	62.0	57.6
Top Speed [km/h]	65.7	65.4	61.1	63.0	63.7	60.3
Avg. Dist. to Rail [m]	6.1	1.1	0.8	2.4	5.5	7.8
Avg. Stride Freq. [Hz]	2.3	2.4	2.3	2.4	2.4	2.3
Avg. Stride Length [m]	6.4	7.3	7.1	7.1	7.2	6.9





Report Created: Sat 01 June 2024 12:23:55 GMT+10 (Note: Timing is based on positional data)

Ranking at each section and finish

No data available at this section

No data available NA



Horse/Jockey Name **DELZ ABEEL/Kelly Myers** 3 **Finish Rank Fastest Section Time (Section)** 0:11.48 (L400) Top Speed [km/h] (Section) 64.6 (Overall)

AUCKLAND THOROUGHBRED SINCE RACING 1834

#### **Pukekohe Park - Professional**

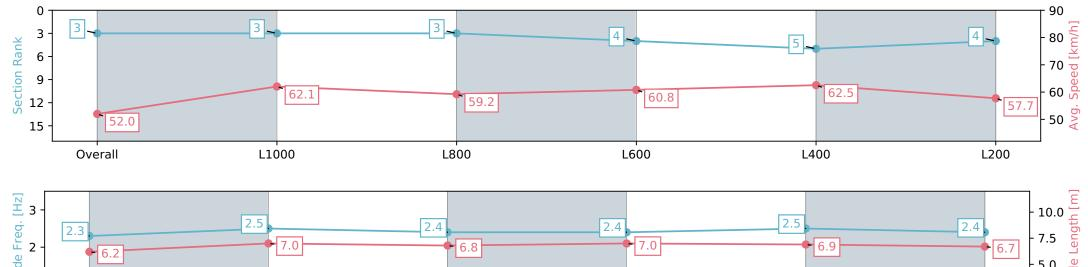
Race 3: TAB NZ 1200 - 1200m

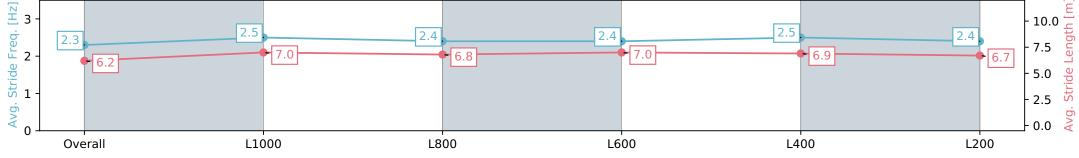
**PUKEKOHE** 

01 June 2024 - 2:06PM

Track Rating: Heavy 9, Weather: Overcast, Rail Position: +4m Entire

Race State	Finished		Track Rating: Heavy 9, Weather: Overcast, Rail Position: +4m Entire					
Section	Overall	L1000	L800	L600	L400	L200		
Section Times	1:13.65 [3] (0:13.85)	0:59.80 [3] (0:11.63)	0:48.17 [3] (0:12.23)	0:35.94 [4] (0:11.99)	0:23.95 [5] (0:11.48)	0:12.47 [4] (0:12.47)		
Average Speed [km/h]	52.0	62.1	59.2	60.8	62.5	57.7		
Top Speed [km/h]	64.6	64.6	61.3	63.0	64.1	60.8		
Avg. Dist. to Rail [m]	3.5	0.4	1.2	3.0	5.3	6.3		
Avg. Stride Freq. [Hz]	2.3	2.5	2.4	2.4	2.5	2.4		
Avg. Stride Length [m]	6.2	7.0	6.8	7.0	6.9	6.7		





Report Created: Sat 01 June 2024 12:23:57 GMT+10 (Note: Timing is based on positional data)

Ranking at each section and finish

No data available at this section

No data available NA



Horse/Jockey Name KERBLINE/Samantha Spratt

Finish Rank 4

Fastest Section Time (Section) 0:11.55 (L1000)

Top Speed [km/h] (Section) 65.4 (Overall)

Finished

AUCKLAND THOROUGHBRED SINCE RACING 1874

#### Pukekohe Park - Professional

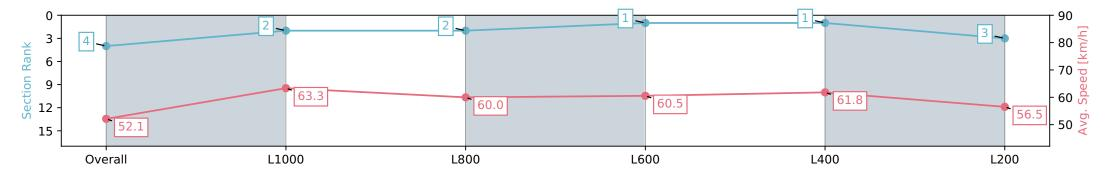
Race 3: TAB NZ 1200 - 1200m

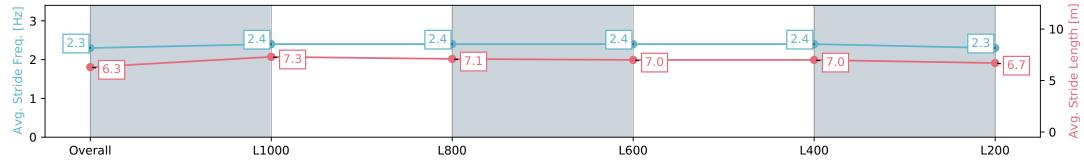


01 June 2024 - 2:06PM

Track Rating: Heavy 9, Weather: Overcast, Rail Position: +4m Entire

Nace State	Fillisticu					
Section	Overall	L1000	L800	L600	L400	L200
Section Times	1:13.91 [4] (0:13.79)	1:00.12 [2] (0:11.55)	0:48.57 [2] (0:12.12)	0:36.45 [1] (0:12.02)	0:24.43 [1] (0:11.68)	0:12.75 [3] (0:12.75)
Average Speed [km/h]	52.1	63.3	60.0	60.5	61.8	56.5
Top Speed [km/h]	65.0	65.4	61.8	63.3	64.1	59.0
Avg. Dist. to Rail [m]	8.2	2.4	1.9	3.3	6.2	8.0
Avg. Stride Freq. [Hz]	2.3	2.4	2.4	2.4	2.4	2.3
Avg. Stride Length [m]	6.3	7.3	7.1	7.0	7.0	6.7





Report Created: Sat 01 June 2024 12:24:00 GMT+10 (Note: Timing is based on positional data)

[] Ranking at each section and finish

-:--- No data available at this section

NA No data available

Race State



Horse/Jockey Name **CARTER RUSSELL/Wiremu Pinn** 5 **Finish Rank Fastest Section Time (Section)** 0:11.68 (L1000)

64.3 (Overall)

AUCKLAND THOROUGHBRED SINCE RACING 1834

### **Pukekohe Park - Professional**

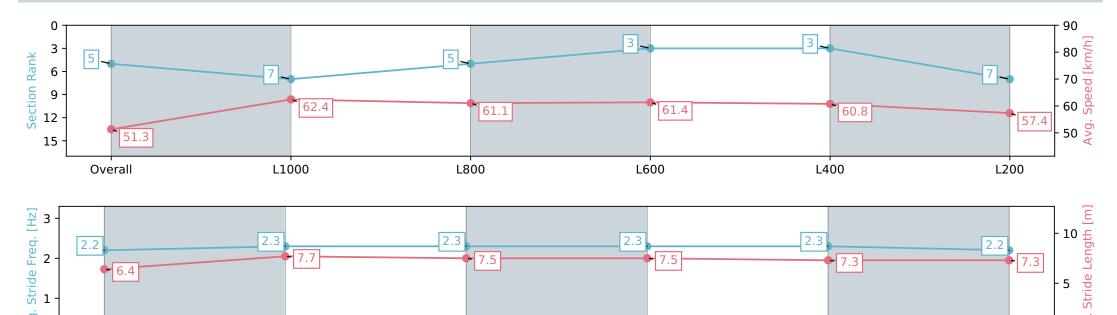
Race 3: TAB NZ 1200 - 1200m



01 June 2024 - 2:06PM

Track Rating: Heavy 9, Weather: Overcast, Rail Position: +4m Entire

Race State	Finished			Overcast, Rail Position: +4m Entire	e	
Section	Overall	L1000	L800	L600	L400	L200
Section Times	1:14.00 [5] (0:14.00)	1:00.00 [7] (0:11.68)	0:48.32 [5] (0:12.01)	0:36.31 [3] (0:11.95)	0:24.36 [3] (0:11.80)	0:12.56 [7] (0:12.56)
Average Speed [km/h]	51.3	62.4	61.1	61.4	60.8	57.4
Top Speed [km/h]	64.3	63.7	62.9	62.9	63.0	58.3
Avg. Dist. to Rail [m]	7.3	2.5	2.9	4.5	7.7	7.8
Avg. Stride Freq. [Hz]	2.2	2.3	2.3	2.3	2.3	2.2
Avg. Stride Length [m]	6.4	7.7	7.5	7.5	7.3	7.3



L600

L800

Report Created: Sat 01 June 2024 12:24:02 GMT+10 (Note: Timing is based on positional data)

L1000

Ranking at each section and finish

No data available at this section

Overall

Top Speed [km/h] (Section)

No data available NA

Avg.



L400

L200

Avg.

Horse/Jockey Name **THE EXPONENT/Owen Bosson Finish Rank** 6 **Fastest Section Time (Section)** 0:11.55 (L400) Top Speed [km/h] (Section) **65.5 (Overall)** 

AUCKLAND THOROUGHBRED SINCE RACING 1834

#### **Pukekohe Park - Professional**

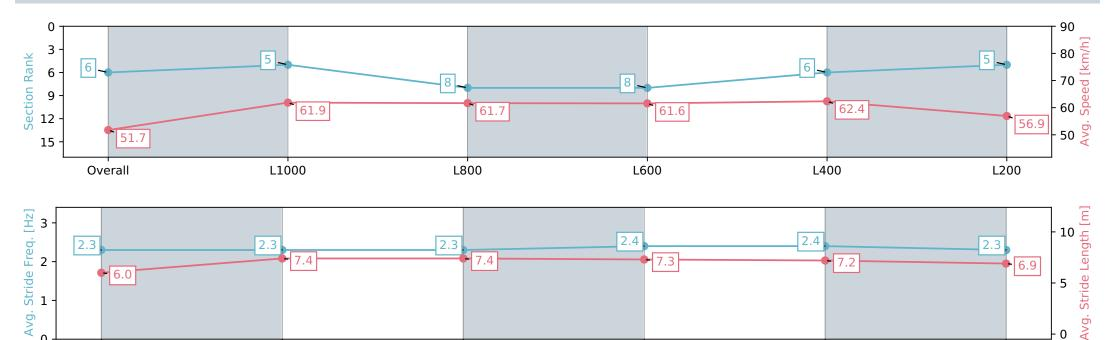
Race 3: TAB NZ 1200 - 1200m



01 June 2024 - 2:06PM

Track Rating: Heavy 9, Weather: Overcast, Rail Position: +4m Entire

Race State	Finished		Track Rating: Heavy 9, Weather: Overcast, Rail Position: +4m Entire					
Section	Overall	L1000	L800	L600	L400	L200		
Section Times	1:14.01 [6] (0:13.96)	1:00.05 [5] (0:11.90)	0:48.15 [8] (0:12.04)	0:36.11 [8] (0:11.93)	0:24.18 [6] (0:11.55)	0:12.63 [5] (0:12.63)		
Average Speed [km/h]	51.7	61.9	61.7	61.6	62.4	56.9		
Top Speed [km/h]	65.5	63.1	63.1	64.6	64.5	59.1		
Avg. Dist. to Rail [m]	9.7	4.2	5.1	6.4	9.9	12.0		
Avg. Stride Freq. [Hz]	2.3	2.3	2.3	2.4	2.4	2.3		
Avg. Stride Length [m]	6.0	7.4	7.4	7.3	7.2	6.9		



L600

L800

Report Created: Sat 01 June 2024 12:24:05 GMT+10 (Note: Timing is based on positional data)

L1000

Ranking at each section and finish

No data available at this section

Overall

No data available NA



L200

Page 8/16

Horse/Jockey Name REVUELTO/Sam Weatherley
Finish Rank 7
Fastest Section Time (Section) 0:11.56 (L400)
Top Speed [km/h] (Section) 65.8 (L800)

Finished

AUCKLAND THOROUGHBRED SINCE RACING 1874

#### Pukekohe Park - Professional

Race 3: TAB NZ 1200 - 1200m



01 June 2024 - 2:06PM

Track Rating: Heavy 9, Weather: Overcast, Rail Position: +4m Entire

Nace State	Fillisticu					
Section	Overall	L1000	L800	L600	L400	L200
Section Times	1:14.05 [7] (0:14.38)	0:59.67 [12] (0:11.82)	0:47.85 [11] (0:11.91)	0:35.94 [11] (0:11.72)	0:24.22 [7] (0:11.56)	0:12.66 [6] (0:12.66)
Average Speed [km/h]	50.1	61.1	61.6	63.1	62.2	56.9
Top Speed [km/h]	62.8	62.3	62.1	65.8	64.9	59.6
Avg. Dist. to Rail [m]	2.2	1.2	3.2	7.5	11.1	12.9
Avg. Stride Freq. [Hz]	2.3	2.3	2.3	2.4	2.4	2.3
Avg. Stride Length [m]	6.1	7.4	7.5	7.2	7.1	6.7



L600

L800

Report Created: Sat 01 June 2024 12:24:07 GMT+10 (Note: Timing is based on positional data)

L1000

[] Ranking at each section and finish

-:--- No data available at this section

Overall

NA No data available

Race State



L200

Horse/Jockey Name MOELLE/Ngakau Hailey

Finish Rank 8

Fastest Section Time (Section) 0:11.66 (L400)

Top Speed [km/h] (Section) 65.3 (Overall)

Race State Finished

AUCKLAND THOROUGHBRED SINCE RACING 1874

#### Pukekohe Park - Professional

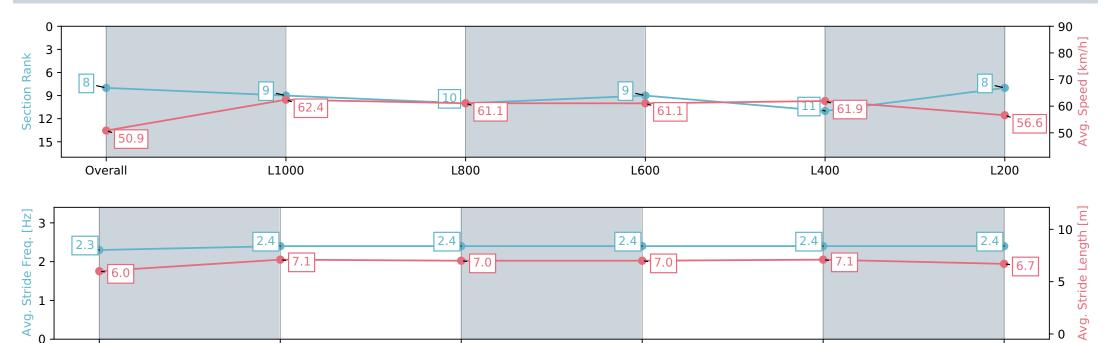
Race 3: TAB NZ 1200 - 1200m

PUKEKOHE

01 June 2024 - 2:06PM

Track Rating: Heavy 9, Weather: Overcast, Rail Position: +4m Entire

Nace State	Fillisticu					
Section	Overall	L1000	L800	L600	L400	L200
Section Times	1:14.41 [8] (0:14.20)	1:00.21 [9] (0:11.77)	0:48.44 [10] (0:12.04)	0:36.40 [9] (0:12.02)	0:24.38 [11] (0:11.66)	0:12.72 [8] (0:12.72)
Average Speed [km/h]	50.9	62.4	61.1	61.1	61.9	56.6
Top Speed [km/h]	65.3	64.1	63.0	63.6	64.0	59.7
Avg. Dist. to Rail [m]	9.7	3.7	4.4	5.8	8.8	8.6
Avg. Stride Freq. [Hz]	2.3	2.4	2.4	2.4	2.4	2.4
Avg. Stride Length [m]	6.0	7.1	7.0	7.0	7.1	6.7



L600

L800

Report Created: Sat 01 June 2024 12:24:09 GMT+10 (Note: Timing is based on positional data)

L1000

[] Ranking at each section and finish

-:--.- No data available at this section

Overall

NA No data available



L200

Horse/Jockey Name **FOREVER YOUNG/Bailey Rogerson** 9 **Finish Rank Fastest Section Time (Section)** 0:11.66 (L400) Top Speed [km/h] (Section) 64.4 (L1000)

AUCKLAND THOROUGHBRED SINCE RACING 1834

#### **Pukekohe Park - Professional**

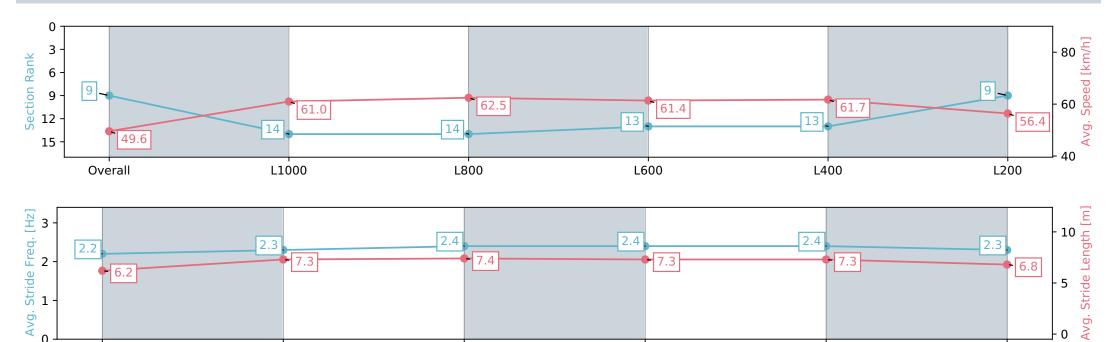
Race 3: TAB NZ 1200 - 1200m



01 June 2024 - 2:06PM

Track Rating: Heavy 9, Weather: Overcast, Rail Position: +4m Entire

Race State	Race State Finished			Track Rating: Heavy 9, Weather: Overcast, Rail Position: +4m Entire					
Section	Overall	L1000	L800	L600	L400	L200			
Section Times	1:14.57 [9] (0:14.57)	0:59.99 [14] (0:11.85)	0:48.14 [14] (0:11.73)	0:36.41 [13] (0:12.02)	0:24.39 [13] (0:11.66)	0:12.73 [9] (0:12.73)			
Average Speed [km/h]	49.6	61.0	62.5	61.4	61.7	56.4			
Top Speed [km/h]	63.7	62.9	64.4	64.0	64.0	59.2			
Avg. Dist. to Rail [m]	8.9	1.0	3.2	6.4	9.8	10.7			
Avg. Stride Freq. [Hz]	2.2	2.3	2.4	2.4	2.4	2.3			
Avg. Stride Length [m]	6.2	7.3	7.4	7.3	7.3	6.8			



L600

L800

Report Created: Sat 01 June 2024 12:24:12 GMT+10 (Note: Timing is based on positional data)

L1000

Ranking at each section and finish

No data available at this section

Overall

No data available NA



L400

Horse/Jockey Name
OVERSTATE/Vincent Colgan
Finish Rank
10
Fastest Section Time (Section)
0:11.61 (L1000)
Top Speed [km/h] (Section)
64.5 (Overall)

Finished

AUCKLAND THOROUGHBRED SINCE RACING 1874

#### Pukekohe Park - Professional

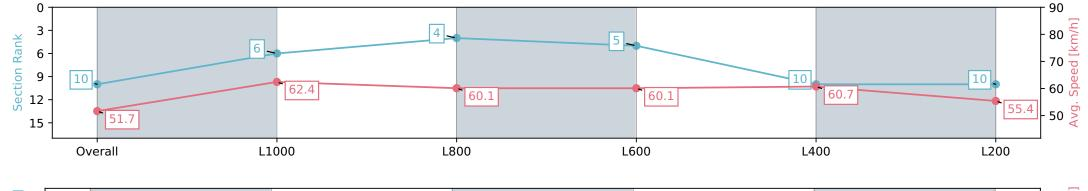
Race 3: TAB NZ 1200 - 1200m

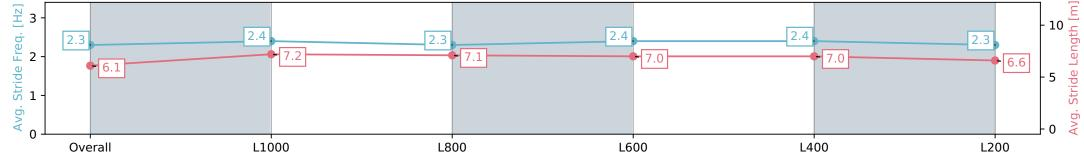


01 June 2024 - 2:06PM

Track Rating: Heavy 9, Weather: Overcast, Rail Position: +4m Entire

Nace State	Fillisticu					
Section	Overall	L1000	L800	L600	L400	L200
Section Times	1:14.86 [10] (0:14.00)	1:00.86 [6] (0:11.61)	0:49.25 [4] (0:12.23)	0:37.02 [5] (0:12.14)	0:24.88 [10] (0:11.88)	0:13.00 [10] (0:13.00)
Average Speed [km/h]	51.7	62.4	60.1	60.1	60.7	55.4
Top Speed [km/h]	63.3	64.5	61.9	61.9	63.0	58.5
Avg. Dist. to Rail [m]	4.3	1.9	3.2	4.9	7.7	7.2
Avg. Stride Freq. [Hz]	2.3	2.4	2.3	2.4	2.4	2.3
Avg. Stride Length [m]	6.1	7.2	7.1	7.0	7.0	6.6





Report Created: Sat 01 June 2024 12:24:15 GMT+10 (Note: Timing is based on positional data)

[] Ranking at each section and finish

-:--- No data available at this section

NA No data available

Race State



Horse/Jockey Name

BOSUN/Niranjan Parmar

Finish Rank

11

Fastest Section Time (Section)

7 Speed [km/h] (Section)

8 State

Control of the parmar

64.0 (Overall)

Finished

AUCKLAND THOROUGHBRED SINCE RACING 1874

#### Pukekohe Park - Professional

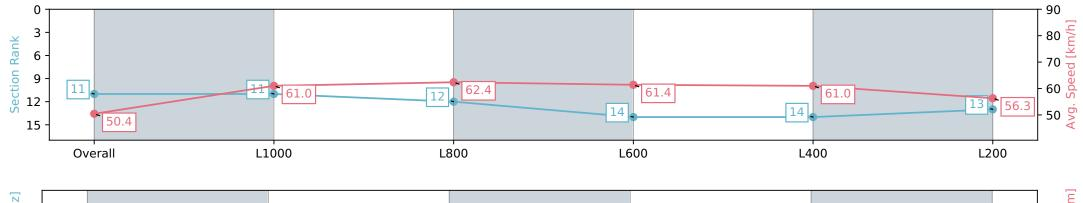
Race 3: TAB NZ 1200 - 1200m

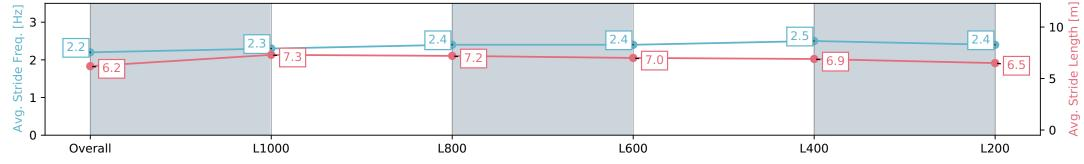


01 June 2024 - 2:06PM

Track Rating: Heavy 9, Weather: Overcast, Rail Position: +4m Entire

Nace State	Fillisticu					
Section	Overall	L1000	L800	L600	L400	L200
Section Times	1:14.88 [11] (0:14.32)	1:00.56 [11] (0:12.03)	0:48.53 [12] (0:11.86)	0:36.67 [14] (0:12.10)	0:24.57 [14] (0:11.78)	0:12.79 [13] (0:12.79)
Average Speed [km/h]	50.4	61.0	62.4	61.4	61.0	56.3
Top Speed [km/h]	64.0	62.3	63.3	63.1	62.7	58.7
Avg. Dist. to Rail [m]	5.9	3.4	5.4	7.8	12.1	13.6
Avg. Stride Freq. [Hz]	2.2	2.3	2.4	2.4	2.5	2.4
Avg. Stride Length [m]	6.2	7.3	7.2	7.0	6.9	6.5





Report Created: Sat 01 June 2024 12:24:17 GMT+10 (Note: Timing is based on positional data)

[] Ranking at each section and finish

-:--- No data available at this section

NA No data available



Horse/Jockey Name **MARGALIT/Ashvin Goindasamy Finish Rank** 

12 **Fastest Section Time (Section)** 

Top Speed [km/h] (Section)

0:11.67 (L1000) **63.6 (Overall)** 

AUCKLAND THOROUGHBRED SINCE RACING 1834

## **Pukekohe Park - Professional**

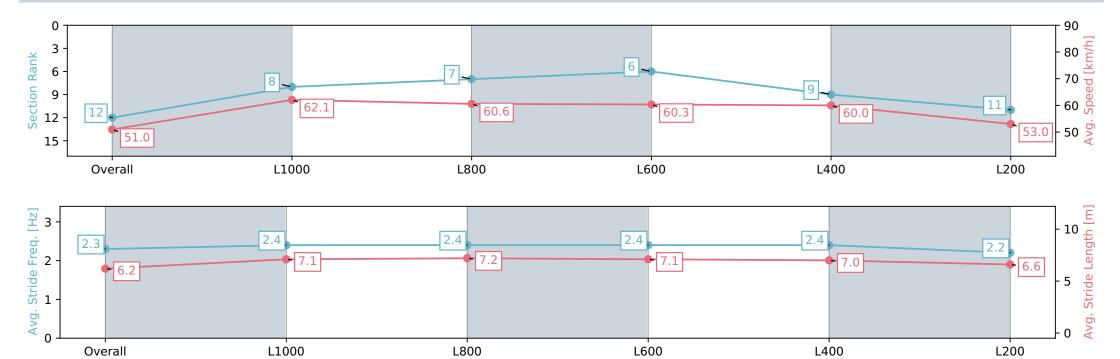
Race 3: TAB NZ 1200 - 1200m



01 June 2024 - 2:06PM

Track Rating: Heavy 9, Weather: Overcast, Rail Position: +4m Entire

Race State Finished			Track Rating: Heavy 9, Weather: Overcast, Rail Position: +4m Entire			
Section	Overall	L1000	L800	L600	L400	L200
Section Times	1:15.50 [12] (0:14.17)	1:01.33 [8] (0:11.67)	0:49.66 [7] (0:12.02)	0:37.64 [6] (0:12.07)	0:25.57 [9] (0:12.01)	0:13.56 [11] (0:13.56)
Average Speed [km/h]	51.0	62.1	60.6	60.3	60.0	53.0
Top Speed [km/h]	61.7	63.6	63.1	61.6	61.2	57.9
Avg. Dist. to Rail [m]	2.3	1.1	2.3	3.8	6.7	8.2
Avg. Stride Freq. [Hz]	2.3	2.4	2.4	2.4	2.4	2.2
Avg. Stride Length [m]	6.2	7.1	7.2	7.1	7.0	6.6



Report Created: Sat 01 June 2024 12:24:20 GMT+10 (Note: Timing is based on positional data)

Ranking at each section and finish

No data available at this section

No data available NA



Horse/Jockey Name

VIBRANCY/Jessica Allen

Finish Rank

13

Fastest Section Time (Section)

Top Speed [km/h] (Section)

Bace State

Finished

Finished

AUCKLAND THOROUGHBRED SINCE RACING 1874

#### Pukekohe Park - Professional

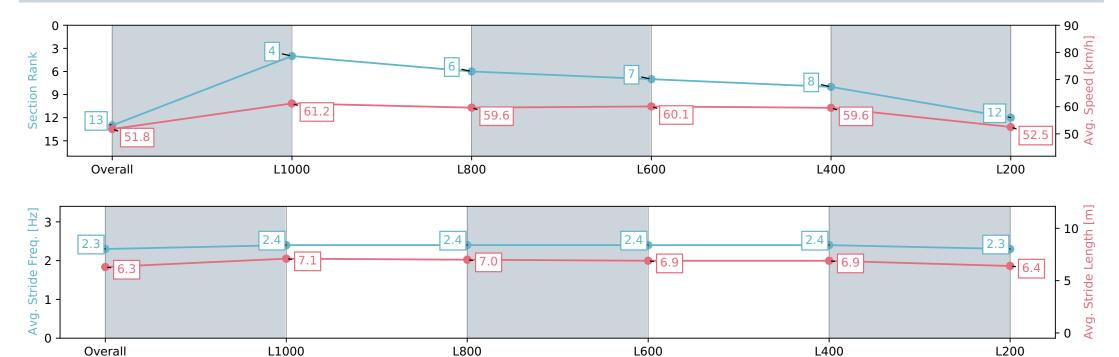
Race 3: TAB NZ 1200 - 1200m



01 June 2024 - 2:06PM

Track Rating: Heavy 9, Weather: Overcast, Rail Position: +4m Entire

Race State	Finished					
Section	Overall	L1000	L800	L600	L400	L200
Section Times	1:15.69 [13] (0:13.92)	1:01.77 [4] (0:11.79)	0:49.98 [6] (0:12.16)	0:37.82 [7] (0:12.05)	0:25.77 [8] (0:12.06)	0:13.71 [12] (0:13.71)
Average Speed [km/h]	51.8	61.2	59.6	60.1	59.6	52.5
Top Speed [km/h]	63.0	62.9	61.4	62.1	62.2	56.9
Avg. Dist. to Rail [m]	1.6	0.8	1.3	0.8	1.3	1.8
Avg. Stride Freq. [Hz]	2.3	2.4	2.4	2.4	2.4	2.3
Avg. Stride Length [m]	6.3	7.1	7.0	6.9	6.9	6.4



Report Created: Sat 01 June 2024 12:24:22 GMT+10 (Note: Timing is based on positional data)

[] Ranking at each section and finish

-:--.- No data available at this section

NA No data available



Horse/Jockey Name
TIMELESS/Jasmine Fawcett
Finish Rank
14
Fastest Section Time (Section)
0:11.68 (L1000)
Top Speed [km/h] (Section)
63.6 (Overall)

Finished

AUCKLAND THOROUGHBRED SINCE RACING 1874

#### Pukekohe Park - Professional

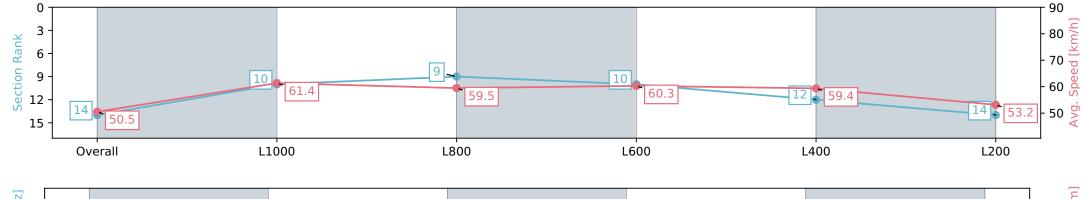
Race 3: TAB NZ 1200 - 1200m

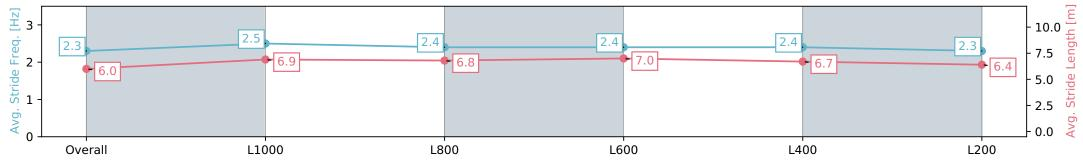


01 June 2024 - 2:06PM

Track Rating: Heavy 9, Weather: Overcast, Rail Position: +4m Entire

Nuce State	i illisticu					
Section	Overall	L1000	L800	L600	L400	L200
Section Times	1:15.81 [14] (0:14.26)	1:01.55 [10] (0:11.68)	0:49.87 [9] (0:12.14)	0:37.73 [10] (0:12.04)	0:25.69 [12] (0:12.12)	0:13.57 [14] (0:13.56)
Average Speed [km/h]	50.5	61.4	59.5	60.3	59.4	53.2
Top Speed [km/h]	63.6	63.2	61.3	62.4	62.3	57.4
Avg. Dist. to Rail [m]	0.9	0.6	0.8	2.1	3.6	4.3
Avg. Stride Freq. [Hz]	2.3	2.5	2.4	2.4	2.4	2.3
Avg. Stride Length [m]	6.0	6.9	6.8	7.0	6.7	6.4





Report Created: Sat 01 June 2024 12:24:25 GMT+10 (Note: Timing is based on positional data)

[] Ranking at each section and finish

-:--- No data available at this section

NA No data available

Race State

