Pukekohe Park Race 1: BARFOOT & THOMPSON 1100 - 1100m



25 May 2024 - 11:15AM

Track Rating: Heavy 10, Weather: Raining, Rail Position: True



Section Field Time	es						Overall 1:07.57 (0:08.18)	L1000 0:59.40 (0:11.25)	L800 0:48.15 (0:11.36)	L600 0:36.79 (0:11.73)	L400 0:25.06 (0:12.02)	L200 0:13.04 (0:13.04)		
Position	#	Horse/Jockey	Barrier	Top Speed [km/h]	Fastest Section	First 400m							Margin	Distance Travelled From Winner [m]
1	2	HIGHLIGHTER	4	67.0	0:11.12	0:25.77	1:07.58	0:58.50 [4]	0:47.31 [4]	0:36.19 [4]	0:24.71 [4]	0:13.02 [2]	1:07.58	
		Triston Moodley		1000-800	800-600		(0:09.08)	(0:11.19)	(0:11.12)	(0:11.48)	(0:11.69)	(0:13.02)		
2	4	CAITLYNS WISH	2	65.6	0:11.30	0:25.01	1:07.90	0:59.72 [1]	0:48.42 [3]	0:37.02 [2]	0:25.34 [2]	0:13.37 [1]	2.0L	-3
		Maria Sanson		1200-1000	1000-800		(0:08.18)	(0:11.30)	(0:11.40)	(0:11.68)	(0:11.97)	(0:13.37)		
3	1	JOHNY JOHNY	5	67.0	0:11.07	0:25.05	1:08.36	1:00.00 [3]	0:48.93 [1]	0:37.48 [3]	0:25.58 [3]	0:13.59 [4]	4.5L	+0
		Jessica Allen		1200-1000	1000-800		(0:08.36)	(0:11.07)	(0:11.45)	(0:11.90)	(0:11.99)	(0:13.59)		
4	3	WINNING FOR ALL	1	66.2	0:11.30	0:24.96	1:08.50	1:00.32 [2]	0:49.02 [2]	0:37.72 [1]	0:25.99 [1]	0:13.87 [3]	5.3L	-5
		Warren Kennedy		1000-800	1000-800		(0:08.18)	(0:11.30)	(0:11.30)	(0:11.73)	(0:12.12)	(0:13.87)		

Scratched: Dubai Diva (#5), Kingfisher (#6), Miss Fidget (#7), Screamin Eagle (#8)

Report Created: Sat 25 May 2024 11:44:23 GMT+10 (Note: Timing is based on positional data)

[] Position in running at each section and finish


No data available at this section -0----

No data available NA

Background shading for fastest section

Saddle cloth number DNF Did not finish

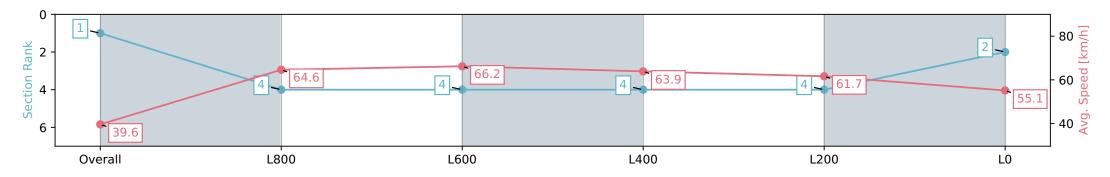
DNT Did not track

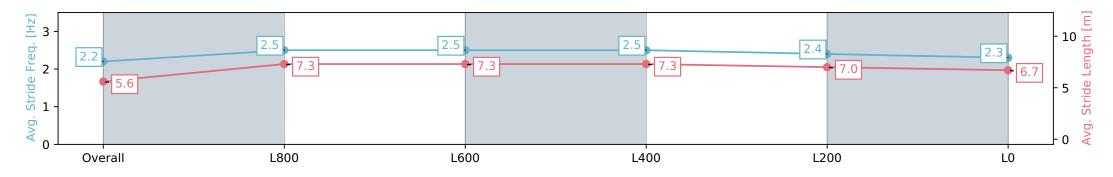




Page 1/5

Horse/Jockey Name	HIGHLIGHTER/Triston Moodley		Pukekohe Park - Professional					
Finish Rank Fastest Section Time (Section)	1		AUCKLAND THOROUGHBRED	Race 1: BARFOOT & 1	PUKEKOHE			
Top Speed [km/h] (Section)	0:11.12 (L800) 67.0 (L1000)		SINCE RACING 124	25 May 20 Track Rating: Heavy 10, Weat				
Race State	Finished							
Section	Overall	L800	L600	L400	L200	L0		
Section Times	1:07.58 [1] (0:09.08)	0:58.50 [4] (0:11.19)	0:47.31 [4] (0:11.12)	0:36.19 [4] (0:11.48)	0:24.71 [4] (0:11.69)	0:13.02 [2] (0:13.02)		
Average Speed [km/h]	39.6	64.6	66.2	63.9	61.7	55.1		
Top Speed [km/h]	58.7	66.5	67.0	64.6	64.0	59.2		
Avg. Dist. to Rail [m]	7.5	0.8	3.4	5.8	7.2	6.4		
Avg. Stride Freq. [Hz]	2.2	2.5	2.5	2.5	2.4	2.3		
Avg. Stride Length [m]	5.6	7.3	7.3	7.3	7.0	6.7		





Report Created: Sat 25 May 2024 11:44:26 GMT+10 (Note: Timing is based on positional data)

[] Ranking at each section and finish

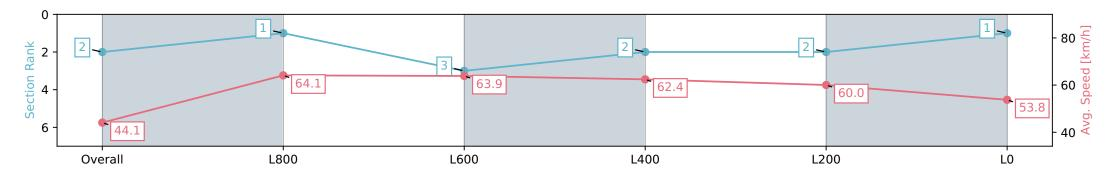
-:--- No data available at this section

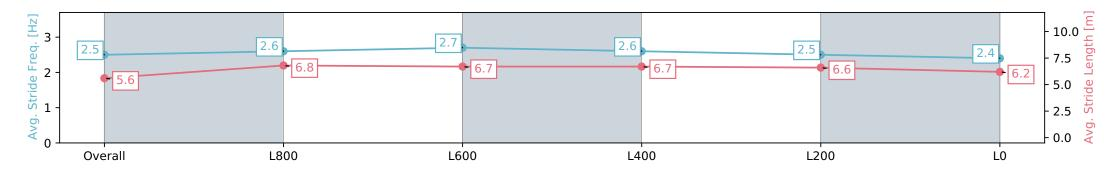
NA No data available

data processed by

Page 2/5

Horse/Jockey Name	CAITLYNS WISH/Maria Sanson		Pukekohe Park - Professional					
Finish Rank	2		AUCKLAND	Race 1: BARFOOT & 1	· A ^T R ·			
Fastest Section Time (Section)	0:11.30 (L1000)		THOROUGHBRED SINCE RACING 1874	25 May 20	PUKEKOHE			
Top Speed [km/h] (Section)	65.6 (Overall)			Track Rating: Heavy 10, Wea				
Race State	Finished			Hack Railing. Heavy 10, wea				
Section	Overall	L800	L600	L400	L200	LO		
Section Times	1:07.90 [2] (0:08.18)	0:59.72 [1] (0:11.30)	0:48.42 [3] (0:11.40)	0:37.02 [2] (0:11.68)	0:25.34 [2] (0:11.97)	0:13.37 [1] (0:13.37)		
Average Speed [km/h]	44.1	64.1	63.9	62.4	60.0	53.8		
Top Speed [km/h]	63.3	65.6	65.4	64.2	62.7	57.2		
Avg. Dist. to Rail [m]	7.6	1.3	1.8	3.1	4.7	4.8		
Avg. Stride Freq. [Hz]	2.5	2.6	2.7	2.6	2.5	2.4		
Avg. Stride Length [m]	5.6	6.8	6.7	6.7	6.6	6.2		





Report Created: Sat 25 May 2024 11:44:28 GMT+10 (Note: Timing is based on positional data)

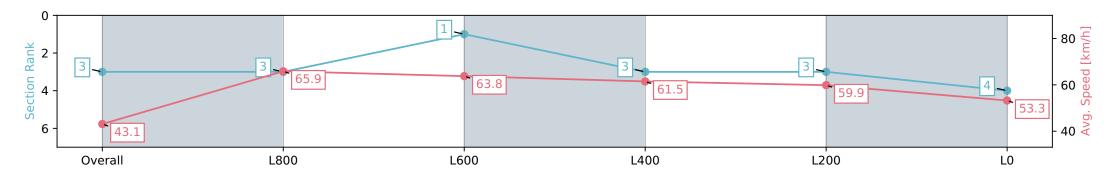
[] Ranking at each section and finish

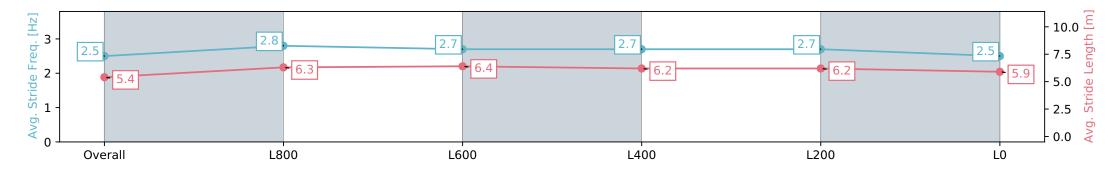
-:--- No data available at this section

NA No data available

Page 3/5

Horse/Jockey Name	JOHNY JOHNY/Jessica Allen		Pukekohe Park - Professional					
Finish Rank	3		AUCKLAND	Race 1: BARFOOT & ⁻	· A ^T R ·			
Fastest Section Time (Section)	0:11.07 (L1000)			25 May 20	PUKEKOHE			
Top Speed [km/h] (Section)	67.0 (Overall)			Track Rating: Heavy 10, Wea				
Race State	Finished			Hack Railing. Heavy 10, wea				
Section	Overall	L800	L600	L400	L200	L0		
Section Times	1:08.36 [3] (0:08.36)	1:00.00 [3] (0:11.07)	0:48.93 [1] (0:11.45)	0:37.48 [3] (0:11.90)	0:25.58 [3] (0:11.99)	0:13.59 [4] (0:13.59)		
Average Speed [km/h]	43.1	65.9	63.8	61.5	59.9	53.3		
Top Speed [km/h]	63.7	67.0	66.1	63.0	63.0	56.7		
Avg. Dist. to Rail [m]	9.6	2.3	2.5	4.2	6.2	6.8		
Avg. Stride Freq. [Hz]	2.5	2.8	2.7	2.7	2.7	2.5		
Avg. Stride Length [m]	5.4	6.3	6.4	6.2	6.2	5.9		





Report Created: Sat 25 May 2024 11:44:31 GMT+10 (Note: Timing is based on positional data)

[] Ranking at each section and finish

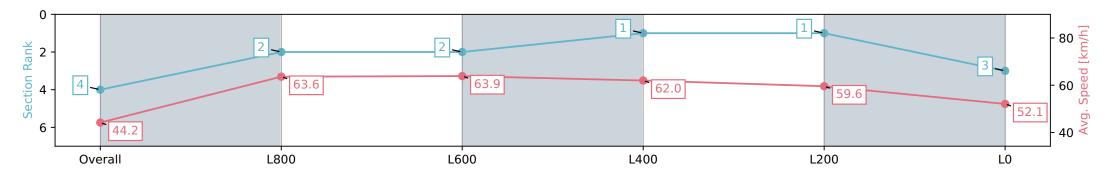
-:--- No data available at this section

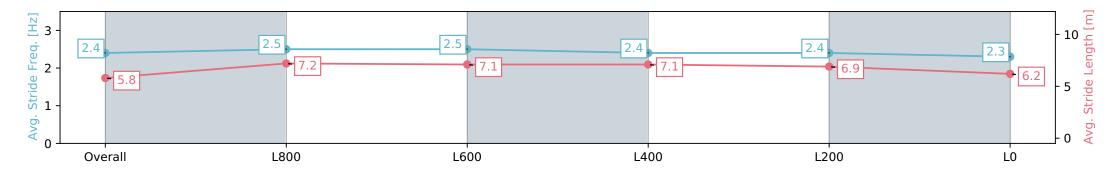
NA No data available



Page 4/5

Horse/Jockey Name	WINNING FOR ALL/Warren Kennedy		Pukekohe Park - Professional					
Finish Rank Fastest Section Time (Section)	4 0:11.30 (L1000)			Race 1: BARFOOT & -	PUKEKOHE			
Top Speed [km/h] (Section) Race State	66.2 (L1000) Finished		in control of the second se	25 May 20 Track Rating: Heavy 10, Wea				
Section	Overall	L800	L600	L400	L200	L0		
Section Times	1:08.50 [4] (0:08.18)	1:00.32 [2] (0:11.30)	0:49.02 [2] (0:11.30)	0:37.72 [1] (0:11.73)	0:25.99 [1] (0:12.12)	0:13.87 [3] (0:13.87)		
Average Speed [km/h]	44.2	63.6	63.9	62.0	59.6	52.1		
Top Speed [km/h]	61.9	65.9	66.2	64.9	62.0	55.8		
Avg. Dist. to Rail [m]	7.1	0.6	1.1	2.5	3.1	3.2		
Avg. Stride Freq. [Hz]	2.4	2.5	2.5	2.4	2.4	2.3		
Avg. Stride Length [m]	5.8	7.2	7.1	7.1	6.9	6.2		





Report Created: Sat 25 May 2024 11:44:33 GMT+10 (Note: Timing is based on positional data)

[] Ranking at each section and finish

-:--- No data available at this section

NA No data available

Page 5/5